## TIPS TO DRINK MORE WATER



Choose a glass of water rather than having a sugary drink



Always carry water with you



Keep a reusable water bottle with you and make sure to refill it regularly



Take a bottle of clean, safe water to school



Try setting reminders using your cellphone or notes at your desk to drink water regularly



Make it a habit to drink water with meals



Increase daily water intake when the weather is hot



Drink one to two glasses of water 30 minutes before exercising and sip extra water for the next few hours afterwards





ENGLISH HOME LANGUAGE
GRADE 1 – BOOK 2
TERMS 3 & 4
ISBN 978-1-4315-0048-2


9th Edition

THIS BOOK MAY NOT BE SOLD.

Workbooks available in this series:

- Grade R (in all official Languages);
- Literacy/Home Language Grades 1 to 6 (in all 11 official Languages);
- Mathematics Grades 1 to 3 (in all 11 official Languages);
- Mathematics Grades 4 to 9 (in Afrikaans and English);
- Life Skills Grades 1 to 3

   (in all 11 official Languages); and
- Grades 1 to 6 English First Additional Language.



Name:



Class:

Book 2 Terms 3 & 4



Mrs Angie Motshekga, Minister of Basic Education



Mr Enver Surty, Deputy Minister of Basic Education

These workbooks have been developed for the children of South Africa under the leadership of the Minister of Basic Education, Mrs Angie Motshekga, and the Deputy Minister of Basic Education, Mr Enver Surty.

The Rainbow Workbooks form part of the Department of Basic Education's range of interventions aimed at improving the performance of South African learners in the first six grades. As one of the priorities of the Government's Plan of Action, this project has been made possible by the generous funding of the National Treasury. This has enabled the Department to make these workbooks, in all the official languages, available at no cost.

We hope that teachers will find these workbooks useful in their everyday teaching and in ensuring that their learners cover the curriculum. We have taken care to guide the teacher through each of the activities by the inclusion of icons that indicate what it is that the learner should do.

We sincerely hope that children will enjoy working through the book as they grow and learn, and that you, the teacher, will share their pleasure.

We wish you and your learners every success in using these workbooks.

# Publis 222 S Pretor South © De Ninth

Published by the Department of Basic Education 222 Struben Street Pretoria South Africa

© Department of Basic Education Ninth edition 2019

#### ISBN 978-1-4315-0048-2

The Department of Basic Education has made every effort to trace copyright holders but if any have been inadvertently overlooked the Department will be pleased to make the necessary arrangements at the first opportunity.

This book may not be sold.

## Celebrating 100 years of courageous leadership

#### Nelson Rolińlańla Mandela 1918-2013

"Educating all of our children must be one of our most important priorities. We all know that education, more than anything else, improves our chances of building better lives."

15 May 2008 | Message for Schools for Africa campaign
Johannesburg | South Africa



← Photo: NMF/Matthew Willman

Nelson Mandela was born on 18 July 1918 in the Eastern Cape in a village called Mvezo. He started school when he was 7 years old. And it was his school teacher who gave him the name Nelson. When he finished school he went to university but this was interrupted when he took part in school protests. After that he came to Johannesburg where he worked in first a mine and then in a law firm. He also went to law school but had to drop out because he couldn't afford to pay for the university fees. In 1944 he helped form the African National Congress Youth League (ANCYL) with various other people like Walter Sisulu and Anton Lambede and joined the ANC to fight against apartheid. He was jailed many times for his activities fighting for a better South Africa and in 1962 he was arrested and sentenced to 5 years in prison for leaving the country illegally and getting workers to go on strike. In 1964 he was sentenced to life imprisonment in the Rivonia trial for his role in the ANC's armed struggle. He spent over 27 years in jail. Because education was important to him he continued studying while in prison and in 1989 he received his law degree from the University of South Africa (UNISA). On February 11 1990 he was release from prison, and on 10 May 1994 he became South Africa's first black President.

## Oliver Reginald Kaizana Tambo

On the 27th of October 1917, Kaizana Tambo was born in Nkantolo, Eastern Cape, then known as Pondoland. Raised with a solid foundation of hard work and respect for culture, and groomed in a village filled with strong morals and values, the "Son of Nkantolo" grew up to be loved and respected by South Africa, and the world.

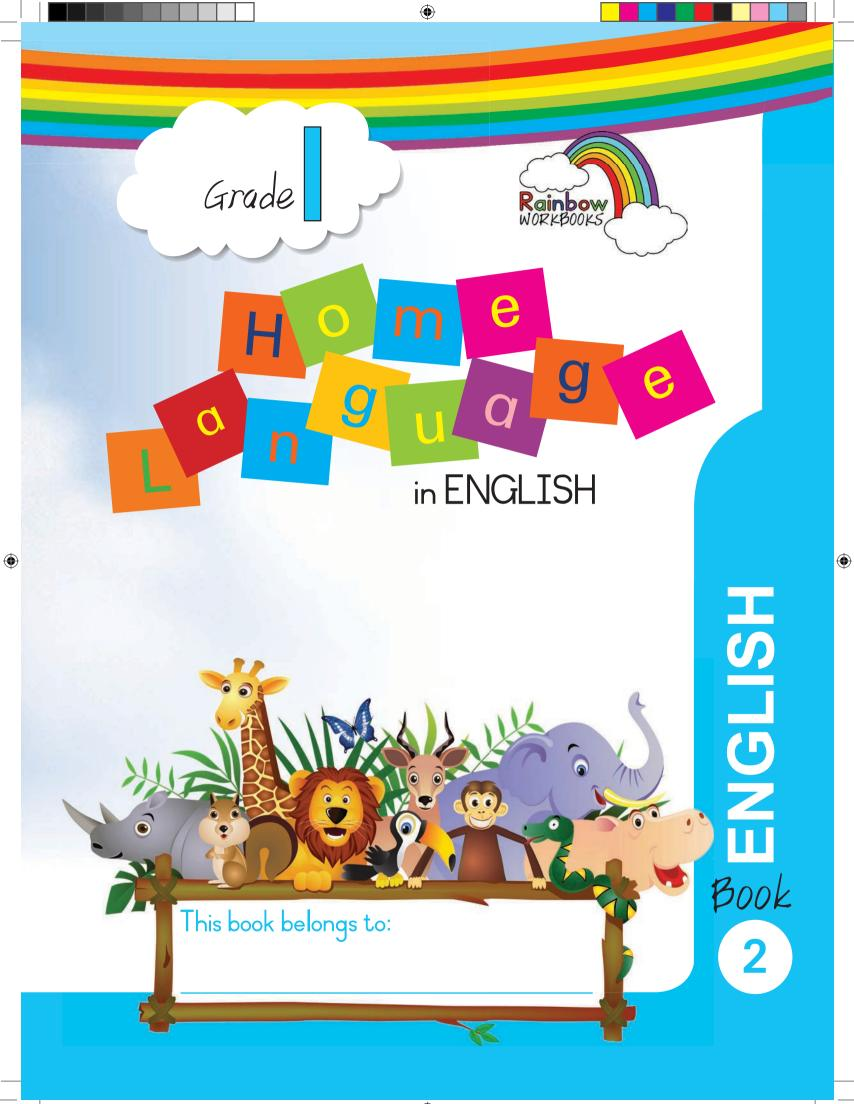


On his first day at school, Kaizana's teacher asked him to come to school with an English name. His parents chose Oliver. This, and a host of experiences with some of his teacher's strict nature, made him hate school. A meeting with a smart, young man, who was a member of the debating society in a different school, changed his attitude towards education and gave him a love for discussion and debate. He later went to Holu Cross Mission near Flagstaff, where he became one of their star students He moved on to St Peter's

College, in Johannesburg, where he matriculated with top marks. Swelling with pride, the Eastern Cape Assembly of Traditional Leaders gave Oliver Tambo a bursary to study at Fort Hare University, where he graduated with a Bachelor of Science degree in Maths and Science. The following year, while studying towards his post-graduate qualification in Education, he was expelled from the University for participating in a student strike. St. Peter's College offered him a job as a Maths and Science teacher. It is while teaching in Johannesburg that he became a very active member of the African National Congress.

Oliver Tambo was a founding member and Secretary of the ANC Youth League in 1944; the general secretary of the ANC from 1952; the mandated leader of the ANC's Mission in Exile 1960; the President of the ANC from 1977 until 1990; then National Chairperson until 1993.

Oliver Tambo was a thoughtful, wise and warm-hearted leader. His simplicity, nurturing style, and genuine respect for all people, seemed to bring out the best in them. His life was remarkable for the profound influence he had on the ANC during the difficult years of struggle, sadness and uncertainty. During his almost fifty years of political activity in the ANC, Comrade O.R., as he affectionately came to be known, played a significant role in every key moment in the history of the Movement, until his death in 1993. Like Moses, he had led his people to the Promised Land, but was never able to enjoy the fruits of his toil.



## Theme 5: What we enjoy

#### Term 3: weeks 1-4

### 0

## n

### e

## n t

## S

#### Reading short sentence Word work: The vowel sounds. Matches word cards with sentences Writing: Practices A Writing: Copies the sentence

66) Cats and dogs

Speaking about a picture

65 Pets

Fills in the correct vowels so that word matches the

picture.
Phonics: Finds and circles vowels.
Uses alphabetical order to join the dots. Writing: Practise writing your name.

### 67) I wish I had a fish

Speaking about a picture Reading short sentences.
Word work: sh and th-sounds Matches word cards with sentences. Writing: Practices B.

#### Writing: Copies the sentence

Draw a picture of a pet and discuss with a friend. Phonics: Finds and circles the th, ch, sh, st, sh sounds. Fun activity: Cut out farm animals and paste them onto a farm picture

68) Pets and other animals 8

#### 69) Fun in the sun

Speaks about a picture Reads short sentences.
Word work: The vowel sounds Matches word cards with sentences. Writing: Practices C. Writing: Copies the sentence.

#### 70 Word work

2

4

Writing: Fill in the vowels to form words that match the pictures. Writing: Match the capital letter with the small letter.

Fun: Identifies the picture that does not belong to the group. Writes the name for each group.

#### 71 Let's play

Speaks about a picture Reads short sentences
Word work: ch-sounds Matches word cards with sentences Writing: Practices D. Writing: Copies the sentence

### (72) I like to play

Match the words with the correct picture Phonics: Finds and circles the ch sounds Match words with the correct picture. Fun: Eye tracking activity

#### 73) We like to run 18

Speaks about a picture Reads short sentences Word work: st-sound. World work: sessions.
Matches word cards with sentences.
Writing: Practices E.
Writing: Copies the sentence. Use the pictures to tell the story

### 74 Winning

Speaks about a picture. Phonics: Find and circle the st-sounds. Tells a story based on pictures.
Uses ch or st to complete the words so that they match the

#### (75) At the shop

12

14

16

20

48

Speaks about a picture Reads short sentences Word work: sh-sound. Matches word cards with sentences Writing: Practices F. Writing: Copies the sentence

### 76 What to buy?

Fill in sh to form words that match the pictures. Phonics: Find and circle the sh sound. Fun: Write a list of items based on a picture

#### 77 Reading

Reads speech bubbles and short sentences. Speaks about a picture. Reads short sentences. Word work: th-sounds. Matches word cards with sentences. Writing: Practices G

#### Writing: Copies the sentence.

78 | like books Alphabetical order.
Writing: answers questions about the picture. Fills in vowels to complete words that match with the

### 79) The three bears

Fun: Eye tracking activity

Revises the vowel sounds Makes a cut-out story book Colours the picture of the three bears Finds items hidden in the picture. Reads the story of The three bears



58

60

**(** 

22

24

26

28

### Theme 6: Going places

36

#### (81) The birthday party

Speaks about a picture. Reads short sentences Word work: pl. bl. cl. sl sounds Matches word cards with sentences. Writing: Practices H. Writing: Copies the sentence. Writing: Fills in their name, age and birthday

#### (82) Happy birthday 38

Sings Happy Birthday.
Fills in the correct letters at the start of the word and then matches the word to the correct picture. Phonics: Finds and circles sl, pl, bl, fl sounds. Fun activity: Traces the names of the months on the calendar. Fills in their birthday and their friends'

### 83) Sam and Ann get lost

Speaks about a picture. Reads short sentences. Word work: cl, st, ing sounds Matches word cards with sentences Writing: Practices I. Writing: Copies a sentence Reads the days of the week

#### 84) The days of the week

Speaks about their favourite day of the week Draws a picture showing what they do on this day. Writing: Fills in the correct days of the calendar Phonics: Finds and circles nt, nd, cl, st, ing sounds. Fun activity: Trace and find (eye tracking).

#### 85) We go to the zoo 44

Speaks about a picture Reads short sentences. Word work: nt, nd, cl, st, ing sounds. Writing: Practices J. Writing: Copies the sentence. Phonics: Finds and circles cr, gr, fr, dr sounds.

#### 86) The animals at the zoo 46

Writing: Fills in the missing words to complete the Writing: Writes their name, favourite animal. Writing: Copy the letters.
Phonics: Finds and circles the dr, fl, bl, gr, bl sounds. Fun activity: Trace and find. Writes their name and

#### 87) At the farm

favourite animal.

Speaks about a picture. Reads short sentences Word work: The vowel sounds.
Matches word cards with sentences. Writing: Practices K. Writing: Copies the sentence. Writing: Writes two sentences about the picture.

#### Writing: Writes their name, age and name of their school 88) Life on the farm

Makes the sounds of the animals and let's a friend guess what animal they are. Writing: Fills in the missing words to complete the

sentences.
Phonics: Finds and circles the sw, gr, tr, fr and dr sounds Draw a line to show what we get from each animal.

#### 89 At the circus

Speaks about a picture Reads short sentences.
Word work: The vowel sounds Matches word cards with sentences Writing: Practices L. Writing: Copies the sentence.
Writing: Writes two sentences about the picture.

Writing: Writes their name, age and completes a sentence.

#### 90 The animals at the circus Draws favourite animal and writes name of animal

Writing: Adds s to the words to show plural. Phonics: Finds and circles nt, cl, ck, ll and nt sounds. Fun activity: Joins the dots alphabetically to see what

### Term 3: weeks 5-

#### (91) We go to the soccer 56

Speaks about a picture. Reads short sentences.
Word work: The vowel sounds Matches word cards with sentences. Writing: Practices M.

Writing: Copies the sentence.
Writing: Writes two sentences about the picture. Writing: Writes their name and completes two sentences

### 92) My favourite game

Draws a picture of the game most liked. Writing: Writes two sentences about the picture Writing: Uses prescribed words to complete the

Phonics: Finds and circles ld. ck. sh. lt. ck sounds. Fun activity: Uses visual discrimination to talk about the differences in the pictures. Find items in the pictures.

#### 93) The toy shop

Speaks about a picture Reads short sentences.
Word work: The vowel sounds.

Writing: Practices N. Writing: Copies the sentence

Writing: Writes their name, age and completes a Phonics: Finds and circles II. Id. sh. ck-sounds.

### 94) The toys I like

Uses the alphabet to join the dots to form a picture. Writing: Completes the sentences using the pictures and prescribed words as a guide. Fun activity: Sorts the items into the correct baskets

#### (95) The three little pigs 64

Speaking about a picture. Reads the story of the three little pigs

#### Theme 7: Where we live

#### 97) The clinic

Speaks about the pictures. Reads a cartoon story.

Word work: st, cl, sw, dr blends. Writing: Practices O.

Writing: Copies the sentence

Writing: Draws a picture about being ill and writes three sentences about the picture.

#### 98 Get well

68

Recalls sequence of events by numbering pictures Writing: Makes a get well card for someone.
Phonics: Reads the sentences and fills in missing words. Punctuates sentences

Matches the words with the correct pictures

#### 99) Sam at the dentist 72

Speaks about the pictures Reads a cartoon story Word work: st, cl, sw, dr blends. Writing: Practices P.

Writing: Copies the sentence.
Writing: Draws a picture and writes three sentences

about the picture.

Writing: Draws a picture about how to care for teeth and writes three sentences about it.

#### 100 Caring for ourselves

Speaking about the pictures.
Writing: Writes a sentence about two of the pictures. Writing: Identifies plurals.

Fun activity: Trace and find (eye tracking)

#### 101 Road safety **76**

Speaks about the pictures. Reads short sentences. Word work: cr, wh, st, th-sounds.

Writing: Practices Q. Writing: Copies the sentence

Writing: Draws a picture about crossing the street and writes a caption for it.

#### 102 Road safety

Colours in the traffic lights

Completes the sentences by filling in the missing words. Matches the words with the correct road sign.

#### 103 Transport

Speaks about the picture. Reads short sentences.

Word work: Revises st and tr blends.

Writing: Practices R.

Writing: Copies the sentence

#### 104 Transport

82

84

78

80

Cut out the different kinds of transport and paste them on land, sea or sky,

#### 105 The fire

Speaks about the picture.

Reads short sentences.

Word work: the ed-sound (past tense).

Writing: Practices S.

Writing: Copies the sentence.

Writing: Draws a picture of a fire and then writes about the picture.

#### 86 106 The fire

Speaks about the pictures.

Writing: writes sentences about the pictures.
Phonics: Finds word with the ed-sound. Trace and find. Help the fire-fighter to get to the fire (eye tracking).

### 107) At school

Speaks about the picture. Reads short sentences Word work: ed-sounds

Writing: Practices T.
Writes sentences about what they did the previous day. Draws a picture to show what they like to do at school and then writes about the picture

## Term 4: weeks 1-4

#### 108 What we do at school

Draws a picture of their school friend and then writes a Fills in missing verbs to complete sentences.

#### Matches words and pictures 109 After school

92

Speaks about the pictures Reads sentences about pictures. Word work: ed-sounds revised. Writing: Practices U.

Writes sentences about what they did the previous day and illustrates sentences.

#### 110 At night

94

Sings: Twinkle Twinkle little star. Word game revising blends and diagraphs. Fills in missing words to complete sentences. Punctuates sentences.

#### 111) Filling in sounds

96

Sorts blends and diagraphs and copies them into the correct

Makes the cut out book of story of Pooh bear

#### Reads the story of Winnie the Pooh.

97



### **Theme 8: Our World**

#### 113 Weather

102

Speaks about the pictures. Reads speech bubbles and sentences. Word work: ing, nd, ld-endings.

Writing: Practices V.
Draws a picture about the weather and writes a caption for

#### 114) What's the weather? 104

Writing: writes sentences about pictures. Uses the adjectives to complete the sentences. Phonics: Finds and circles the sounds ing, old, nd, bl, sh

Differentiates between clothes for the different weather.

### 115 It's storming

Speaks about the picture

106

Reads a short story.
Word work: Revises th, st and sh-sounds.

Writes sentences with these words. Writing: Practices W.

Draws a picture about a storm and writes three sentences about the picture.

#### 116 More about the weather

Fills in the correct pronouns for complete sentences Reads a weather chart and then answers questions based on the chart

Keeps a weather chart for five days.

#### 117 The seasons 110

Speaks about the pictures of the seasons. Sorts words into sound boxes. Word work: gr, st, sw, sh sounds. Writing: Practices S.

Draws a picture about their favourite season and writes sentences about it.

#### 118 Days, weeks and months

112

114

88

Speaks about a calendar. Answers questions based on the calendar. Fills in missing words about the seasons. Identifies the season and the animals and plants in a

#### 119 Bongi and Ann plant vegetables

Speaks about the picture. Reads labels and short story. Word work: revises fr, gr, tr-sounds. Writes a list of the vegetables included in the picture Sorts fruit and vegetables and writes a sentence about

### 120 Planting in our garden 116

Speaks about the pictures. Fills in verbs to complete sentences. Punctuates the sentences Cuts out pictures of vegetables and pastes them on to a

#### 121) At the game park 118

Speaks about the picture Reads short story and labels Word work: revises ch, sh-sounds. Writing: Practices Y. Writes about the animals in the picture.

#### 122 Animals

their preference.

120

Labels the different parts of two animals. Writing: Completes a chart about animals. Fills in missing words to complete sentences. Follows instructions to complete a drawing

### Term 4: weeks 5-8

#### 123 At the seaside

122

**(** 

Speaks about the picture Reads labels and a short story. Word work: wh. sh. ck sounds Draws a picture of a sea animal and writes a sentence about it

### 124 Fish

124

Joins the dots alphabetically to complete a picture. Fills in the names of fish to complete sentences Punctuates sentences. Finds and circles the sounds sh, ch, wh, th sounds. Fun activity: trace and find.

#### 125 Reads the story of Bubu the elephant.

126



Let's speak Look at the picture and talk about what you see.



•



Jabu has a parrot.



Bongi has a dog.



Read the words and listen to the sounds. Then write two sentences in your exercise book using words from the word work box.

Sight words
am

is run

c <mark>a</mark> t	dog	Ben
r <mark>a</mark> t	log	ten
h <mark>a</mark> s	jog	men



Let's match

Match the word cards with the words in this sentence.

The cat and

the rat ran.



Copy the letters. Let's write







TEACHER: Sign

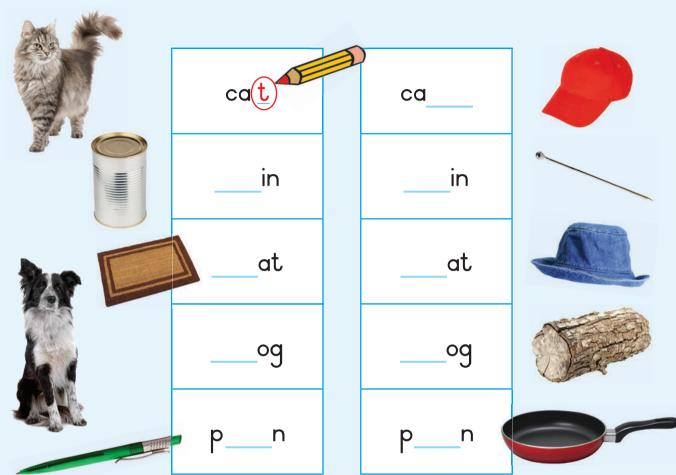
Date

3

2014-08-11 08:52:32 AM

## Cats and dogs

Let's do Fill in the correct letter so that the word matches the picture.



Sounds Read the sentences, then find and circle the sounds as shown in the example.

a The cat and the rat ran to the mat.

e Ben went to bed.

i I lick my lips.

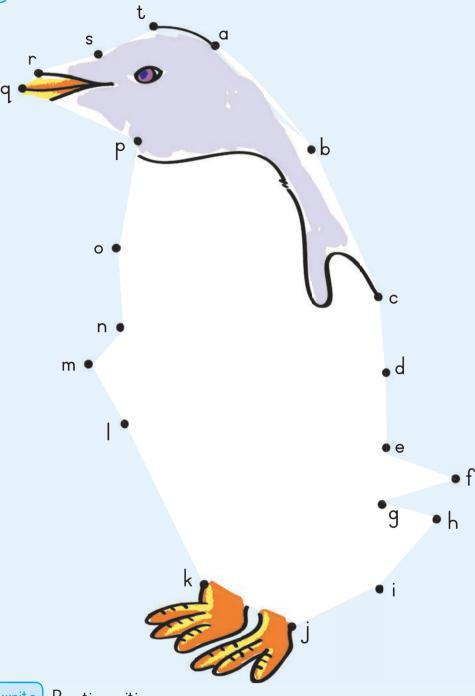
o The dog is hot but the cat is not hot.

u I eat my bun in the sun.

Fun

Follow the letters of the alphabet to complete this drawing.

Colour it in. Then talk about whether this animal would be a good pet.



Let's write


Practise writing your name.

TEACHER: Sign

**(** 

Date

I wish I had a fish.



This is a dog.

That is a cat.

These are chicks.

I wish I had a fish.



Read the words and listen to the sounds. Then write two sentences in your exercise book using words from the word work box.

wish	this	ship
fish	that	shop
dish	then	shut





TEACHER: Sign

Date

2014-08-11 08:53:01 AM

Term 3 – Week

## Pets and other animals

Let's do

Draw a picture of an animal you think will make a good pet.
Tell your friend why you think it will be a good pet.

Read the sentences, then find and circle the sounds as shown in the example.

th This is my dog.

th The children have chicks.

sh We swim with the fish in the pond.


th They have a pet frog.

sh She has a fish in a dish.


She plays with the dog.



Cut out the animals on the opposite page and paste them in place.



sh




Date

**(** 

Term 3 – Week 2

## Fun in the sun

Look at the picture and talk about what you see.



Sam has a red cap.

I sit on a mat and eat a big bun.



Read the words and listen to the sounds. Then write two sentences in your exercise book using words from the word work box.

Sight words we like to

s <mark>u</mark> n	dig	red
f <mark>u</mark> n	in	bed
r <mark>un</mark>	big	led



Match the word cards with the words in this sentence.

We have fun

the

sun.

Copy the letters.





in





Copy the sentence.



TEACHER: Sign

Date

11



## 70 Word work

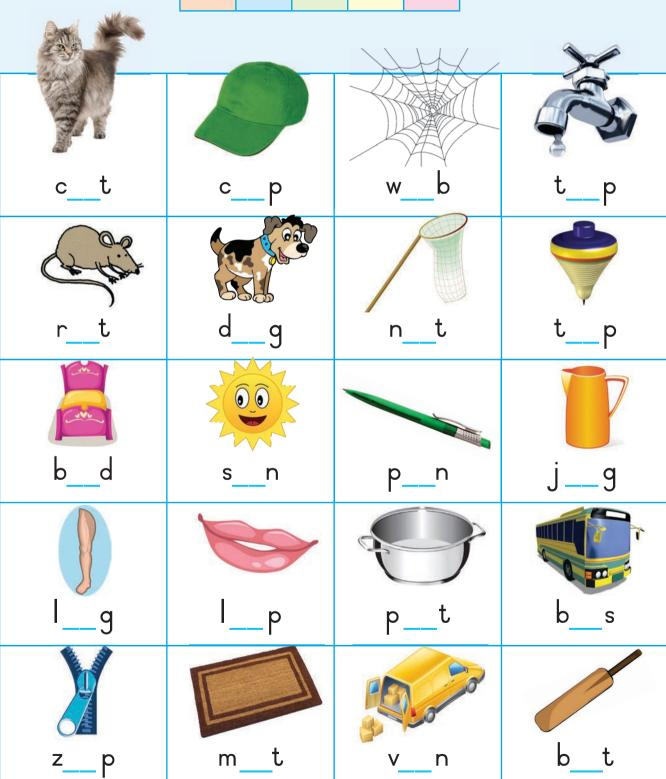


Term 3 – Week 2

•

Complete the words so that they match the picture. Use one of these letters.

а	е	i	0	u





\_et's write

Now draw a line to match the capital letter with the small letter.

a e i o u

U O E I A

Fun

Cross out the picture that does not belong to the group. Then write the name for each group. Use these words to help you.

fruit

cars

cats

dogs


plants

clothes



TEACHER: Sign

Date



It is such fun to run in the sun. We very much like to play.
I like to run and jump.





Read the words and listen to the sounds. Then write two sentences in your exercise book using words from the word work box.

Sight words

it
like
as

much	chip	chin
such	chop	chick
church	chimp	chat



Let's match Match the word cards with the words in this sentence.

It

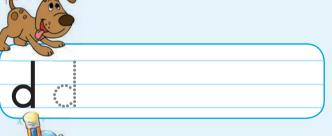
is

such

fun

to

play.





Copy the letters.

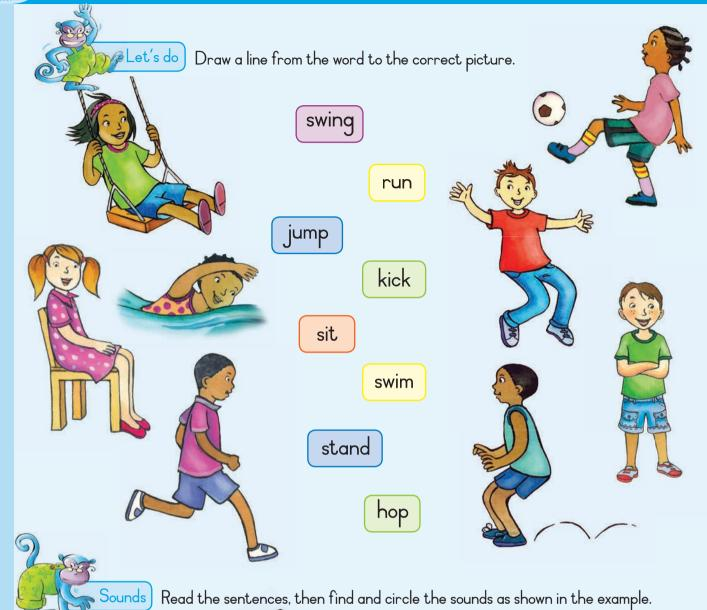
Let's write

Copy the sentence.

**TEACHER: Sign** 

Date

## $\mathbf{I}$ like to play



ch	It is such fun.
ch	Ben is such a good dog.
ch	It is such a hot day.
ch	The chicks very much like to play.
ch	${ m I}$ very much like cheese and chips.
ch	The children go to church







Match these words with the correct picture. Then circle the ch in each word.









chop


chimp

chips

chick



Help these children to find the park.



TEACHER: Sign

Date

#### •

## 73 We like to run

Let's spea

ak) Look at the picture and talk about what you see.





We like to run.

Ann and Sam run very fast. Ben, my dog, is always last. Stop Ben! Stop!





Read the words and listen to the sounds. Then write two sentences in your exercise book using words from the word work box.

Sight words we

run very

fast	best	still
last	rest	stand
pa <mark>st</mark>	nest	stop



Match the word cards with the words in this sentence.

We

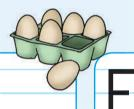
run

fast.

Ben

comes

last.



Copy the letters.

Let's writ













Talk to your friend about these two pictures. What is happening?



TEACHER: Sign

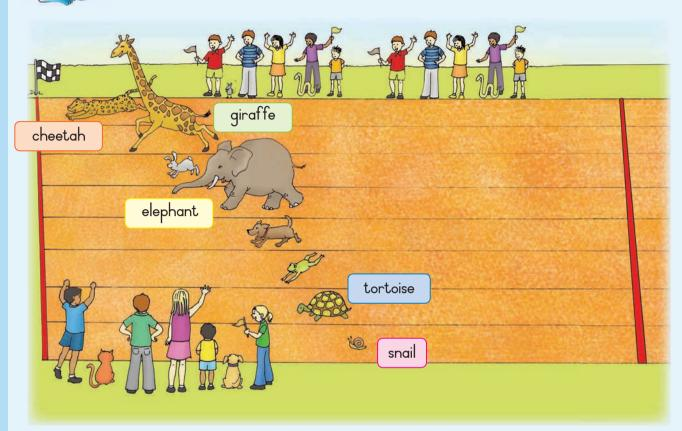
Date



Let's speak Look at the pi

Look at the picture and talk about what you see.

•




Sounds Read the sentences, then find and circle the sounds as shown in the example.

300		
st	We run fast.	
st	Sam comes past.	
st	Ben comes last.	
st	Stop at the red light.	
st	Stand still in church.	
st	The bird is in its nest.	THE THE





Now talk to your friend about these two pictures. What is happening?







Complete the words so that they match the picture. Use  ${\hbox{\bf ch}}$  or  ${\hbox{\bf st}}.$  We have done the first one for you.









ор

\_\_\_eps

\_\_\_ips

ick

ick







TEACHER: Sign

Date

## At the shop

Let's speak

Look at the picture and talk about what you see.



She will get chips, chops, cheese, milk and dish wash.





Read the words and listen to the sounds. Then write two sentences in your exercise book using words from the word work box.

Sight words this with she

she	sheet	wash
ship	sheep	wish 💐
shop	shirt	dish




Match the word cards with the words in this sentence.

She

is

at

the shop.



Copy the letters. Let's write



Copy the sentence.

**TEACHER: Sign** 




#### What to buy? **76**



Fill in sh at the start of each word.

Then match the words with the correct pictures.







ark

irt

op



ip

eet





Read the sentences, then find and circle the sounds as shown in the example.

She likes sheep. sh


Sheep like grass. sh

She is at the shop. sh

She sees a shark. sh

This is my shirt. sh

sh She has a ship.





TEACHER: Sign

Date

## **77** Reading

Term 3 – Week 4

Let's speak Look at the pictures and talk about what you see.



No, Ben. Stop you silly dog!





They were reading a thick book.

Then Ben jumped on them.



I think Ben is a funny dog.



26



Read the words and listen to the sounds. Then write two sentences in your exercise book using words from the word work box.

is T them

Sight words

they	thick	that
then	thin	them
this	thank	the



et's match

Match the word cards with the words in this sentence.

They

read

a

thick

book.



Copy the letters.











\_et's write


Copy the sentence.



**TEACHER: Sign** 

Date

Let's do Fill in the missing letters on these books.



•

Let's write

Fill in the letters to show:

Which books are thick?

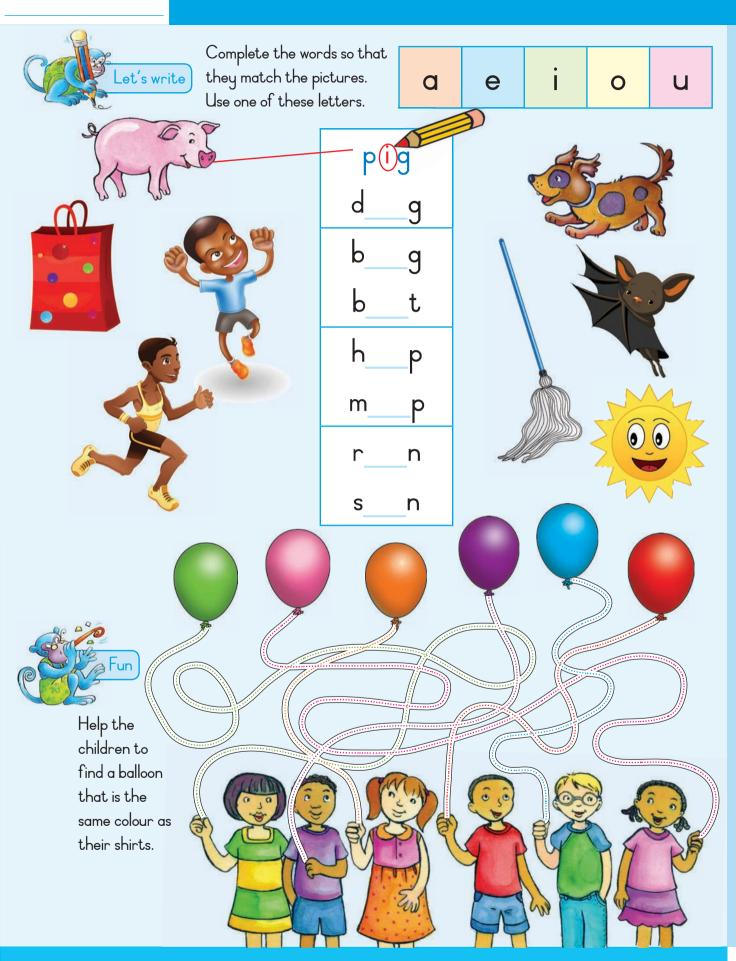
Which books are thin?

Count how many books are:

red	
yellow	
pink	

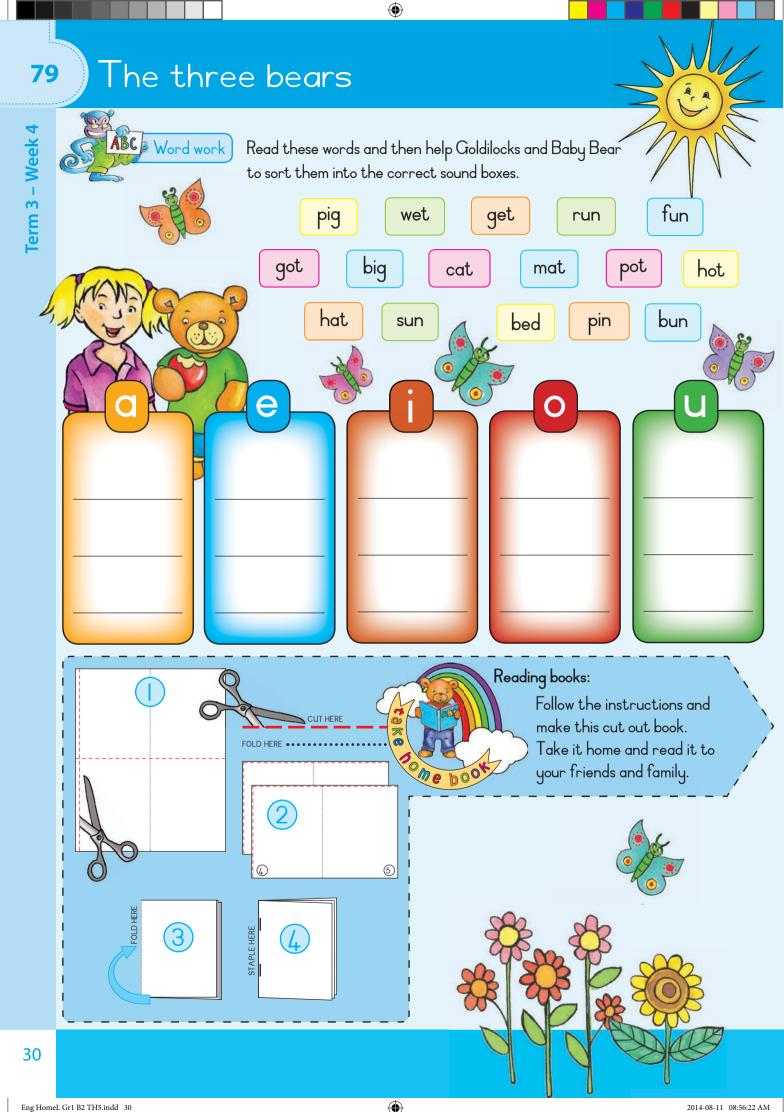
green
blue
purple






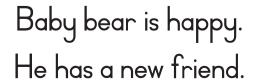
TEACHER: Sign

Date












# The three bears



(16)

Eng HomeL Gr1 B2 TH5.indd 31 2014-08-11 08:56:29 A



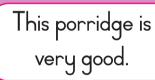
Goldilocks wakes up. She is afraid.






The porridge is very hot.







The three bears cook porridge.



The porridge is very hot.



3

 $\left(2\right)$ 





She goes to sleep.


I am so hungry. I smell good food.



Goldilocks sees their house.

Who's been eating my porridge?

Who's been eating my porridge? My porridge is all gone.




6

Who's been eating my porridge?



That porridge is too hot.

That one is too cold.



She tastes the porridge.



(7)



Colour this picture of the three bears.

Find the spoon, truck, watch, bow tie, toothbrush and hand bag.

•




TEACHER: Sign

Date

Term 3 – Week 5

### The birthday party

.et's speak Look at the picture and talk about what you see.





Ann blows the candles. We clap.

We have plenty to eat.



Date:


Word work

Read the words and listen to the sounds. Then write two sentences in your exercise book using words from the word work box.

Sight words play have

play	blow	clap	sleep
plant	blue	claw	slip
plenty	black	cling	slap

Copy the letters. Let's write



Write 2 sentences about the picture. Let's write



My name is

 $I\, {\text{am}}$ years old.

My birthday is in

TEACHER: Sign

Date

Let's do

Let's do Let's sing a song.

Happy birthday to you.
Happy birthday to you.
Happy birthday to Ann.
Happy birthday to you.

Choose and then fill in the correct letters at the start of the word so that the word matches the correct picture.

\_\_\_ um pl flag

\_\_\_\_ant bl \_\_\_oud

\_\_\_\_ue cl \_\_\_\_y

\_\_\_ocks fl \_\_\_ip

\_\_\_eep sl \_\_\_ap




TEACHER: Sign

Date

## Sam and Ann get lost

Let's speak Look at the picture and talk about what you see.



It was Monday.

We went to play with the ducks at the pond.

We got lost.

Sam fell and hurt his hand.

Ben the dog found us.







Eng HomeL Gr1 B2 TH6.indd 41 **(** 2014-08-11 11:59:37 AM

### The days of the week



Which is your favourite day of the week?



Draw a picture to show what you like to do on this day.



Thursday

Wednesday Monday



These days fell off the calendar. Fill them into the correct spaces.

Sunday

Tuesday

Friday

Saturday Read the sentences, then find and circle the sounds as shown in the example.


We went to the pond. nt Sam hurt his hand. nd The clown had a blue hat.

They were lost. st

The baby was crying. ing



•




•

TEACHER: Sign

Date

43




We are at the zoo.

The birds sing and flap their wings.

The croc sleeps on the green grass.

The lion goes grrr.





Read the words and listen to the sounds. Then write two sentences in your exercise book using words from the word work box.

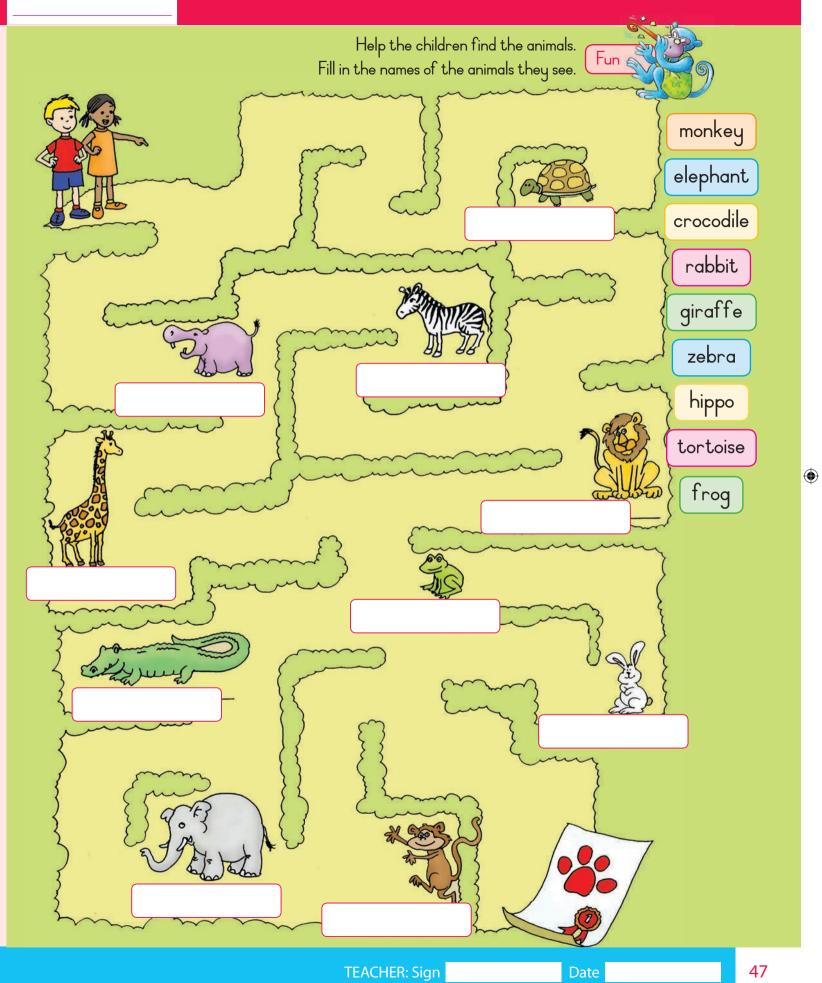
crocodile	green	frog	drink
cross	grass	fresh	dress
creep	grow	from	drop



**(** Eng HomeL Gr1 B2 TH6.indd 45 2014-08-11 12:01:17 PM


#### The animals at the zoo





•

Date





Eng HomeL Gr1 B2 TH6.indd 49 2014-08-11 12:03:47 PM

TEACHER: Sign

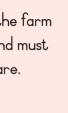
Date

Term 3 – Week 6

#### Life on the farm

Let's do

Make the sounds that the farm animals make. Your friend must quess what animal you are.





et's write

Fill in the missing words.

duck

froq dress

grass

tractor

The farmer drives a



swims in the pond.

The



The girl has a new




jumps into the pond.



The

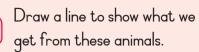
Read the sentences, then find and circle the sounds as shown in the example.

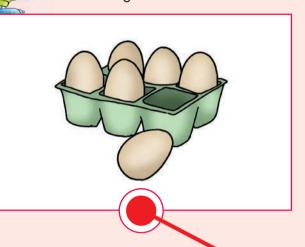
SW	The duck swims.	
gr	The grass is green.	
tr	The tractor is under the tree.	
fr	We get cheese from milk.	
dr	My dress is pink.	




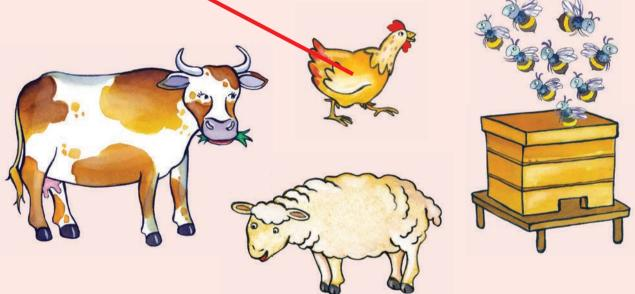
**∠**Let's do












•






TEACHER: Sign

Date

51



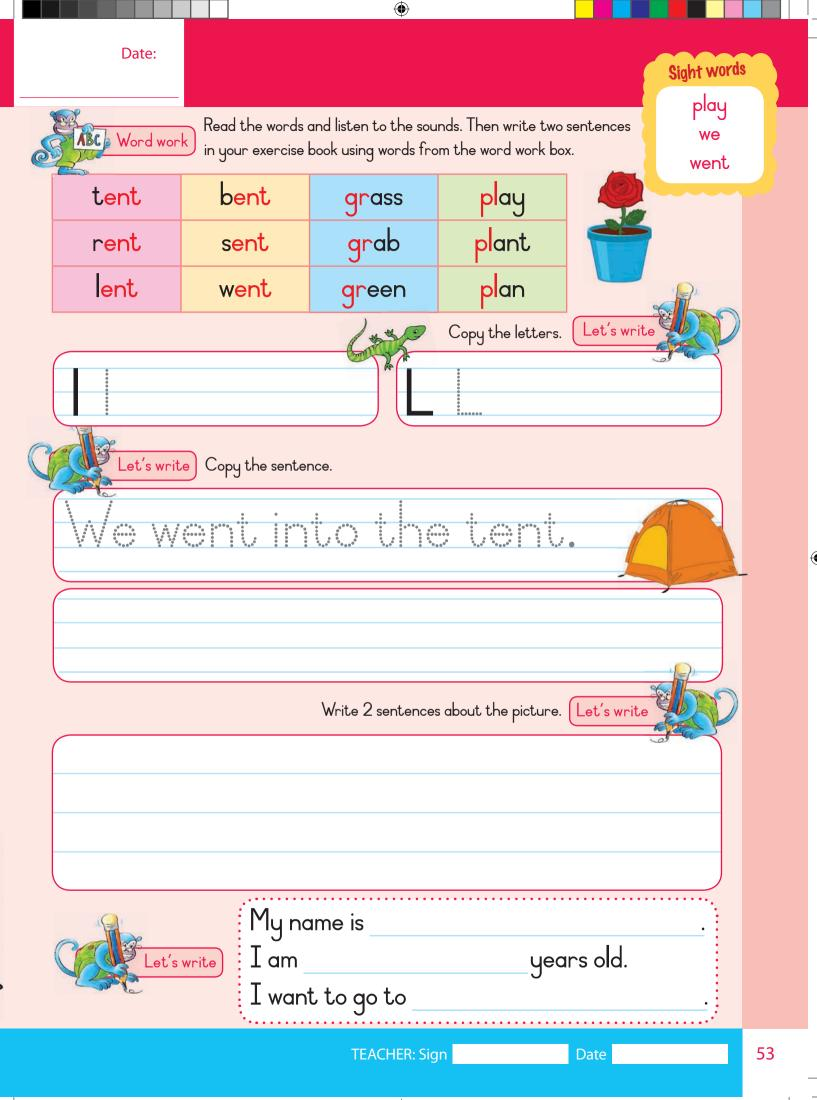


We are in the tent.



The seal plays with a ball.
The lion shows his big teeth.
We clap for the clowns.





Eng HomeL Gr1 B2 TH6.indd 53 2014-08-11 12:06:16 PM

#### <sup>90</sup> The animals at the circus

Term 3 – Week 7 🔑 Let's do Draw your favourite animal on this T-shirt. Write its name in the space. Add a s to these words because each picture shows more than one thing. apple(s) tractor COW duck boy girl




Read the sentences, then find and circle the sounds as shown in the example.

•

200	l l
nt	We went into the circus tent.
С	We clapped for the clowns.
ck	Look at the black duck.
	She sells balloons and bells.

nt She sent a letter.





out what circus animal this is.

The state of the state o

TEACHER: Sign


Date

2014-08-11 12:07:04 PM

#### We go to the soccer

Term 3 – Week 7

<u>\_et's speak</u> Look at the picture and talk about what you see.





Today is Saturday.

We watch them kick the ball.

I hold a cold ice cream.

It melts in my hand. I lick it. We clap for Bafana.





Date:



Read the words and listen to the sounds. Then write two sentences in your exercise book using words from the word work box.

look how they

Sight words

old	sold	felt	kick
hold	gold	melt	lick
cold	told	belt	sick



Copy the letters. Let's write





\_et's write Copy the sentence.

Write 2 sentences about the picture. Let's write



My name is

I like to watch

I like to eat

TEACHER: Sign

Date

#### My favourite game

Term 3 – Week 7


Draw a picture to show the game you like most.



Write 2 sentences about your picture.



Use these words to complete these sentences.



cake

chick

This is a

Ann and Sam

This is a

This is a

This is a birthday



Read the sentences, then find and circle the sounds as shown in the example.

Id	It is cold.
ck	He kicks the ball.
sh	She is at the shop.
lt	He has a black belt.
ck	The duck on the brick is sick.



Talk about these two games and tell your friend what is the same and what is different.





Now see if you can find and circle these things in the picture. Tick the boxes when you find them.

ice cream	
belt	
brick	
fish	

shoe	
sun glasses	
chick	
flag	

TEACHER: Sign

Date

59

The toy shop

Let's speak Look at the picture and talk about what you see.

truck ball teddy bear puzzle Let's read

We are in a toy shop.

We see dolls, blocks and cars.

Look at the duck on the truck.

We see lots of toys.



duck





My name is

I am \_\_\_\_\_ years old.

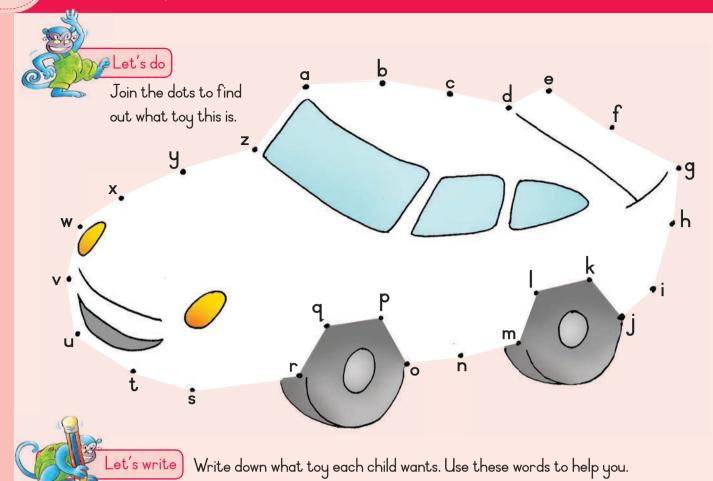
I like playing with \_\_\_\_\_

TEACHER: Sign

Date

#### $^{4}$ ) The toys ${ m I}$ like

Term 3 – Week 8



car

doll

teddy

blocks

truck

Ann wants a 🍇



Bongi wants a



Sam wants




The baby wants a



He has a red









#### Reading books:

Make this cut out book. Take it home and read it to your friends and family.





Then the wolf comes down the chimney.



We are not afraid of the big bad wolf, the big bad wolf, the big bad wolf.




# The three little pigs



(13)

(16)




I am going away for ever.

We must be careful of the big bad wolf.


I am so hungry.
Those pigs look
tasty. I'll have
them for supper.



The wolf sees the pigs. He is very hungry. He wants to eat them.



The three little pigs are leaving home. They must build their own houses.




We are not afraid of the big bad wolf.

And the wolf ran away and never came back.

(15

(3)

(14)




The pigs put a pot of water on the stove to boil. They put it under the chimney.



I will make my
house from
grass. It will be
very quick. Then
I can play.





The wolf huffs and puffs and blows the house down. The little pig runs to his brother in the stick house.



The wolf huffs and puffs and huffs and puffs and blows the house down. The two pigs run to their sister in the brick house.






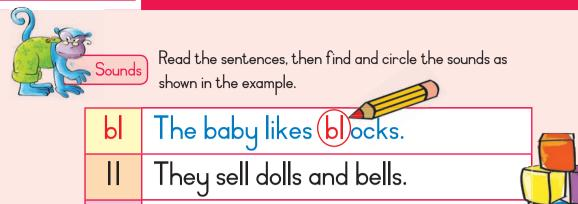
Oh no, no!

The wolf huffs and puffs and huffs and puffs and huffs and puffs. But the house does not fall down.
Then he climbs on the roof.





I will make my house from bricks. It will take a long time. It will be strong.



tr He drives a truck.

fr Fred is a frog.

ld I hold a cold drink.

Help tidy up. Sort out these things into the correct baskets.

Draw a line from each thing to the correct basket.



TEACHER: Sign

Date



Look at the picture and talk about what you see.

I am sick.





Ann is sick.

Let's go to the clinic.



Her mom takes her to the clinic.



**(** 

The doctor checks Ann.

The doctor says Ann must stay in bed.





Read the words and listen to the sounds. Then write three sentences in your exercise book using words from the word work box.

,	Sight words
	stay her
	mom

must	clinic	swim	drink
just	clap	sweet	drank
rust	clean	swell	dress



Copy the letters.







Copy the sentence.









Draw a picture about when you were sick. Then write 3 sentences about your picture.

TEACHER: Sign

Date



Let's do Number the pictures to show the correct order.











#### Date:



Read the sentences, then fill in the missing words. Put a full stop at the end of each sentence.

clinic	Ann went to the clinic.	
hurt	Ann's head	
tablets	Ann must take	
bed	Ann must stay in	
feels	Now shebetter	





eating

drinking





TEACHER: Sign

Date

#### Sam at the dentist





Date:




Read the words and listen to the sounds.

Then write three sentences in your exercise book using words from the word work box.

<b>9</b> 5		
denti <mark>st</mark>	mother	sweets
must	father	swim
west	teeth	swam

have from what

Sight words



Copy the letters.

Let's write

Copy the sentence.

Let's write





Draw a picture about how to care for your teeth. Then write three sentences about your picture.


**TEACHER: Sign** 

Date

### Caring for ourselves

erm 4 – Week





**(** 



Are there I or 2? Colour in the block with the right word.

**(** 



cat

cats



frog

frogs



duck

ducks



tooth

teeth



hand

hands




foot

feet



Help Sam find his way to the dentist. Help Ann find her way to the clinic.





TEACHER: Sign

Date

75







Look right.



Look left.



Look right again.



Then cross.







You must look both ways when you cross.

Stop, look right and left.

Look right again.

Then cross.







Read the words and listen to the sounds. Then write two sentences in your exercise book using words from the word work box.

sight words

again

and


look

cross	mus	t wher	h both
crab	just	what	t tooth 💘
crib	rus	t why	teeth

why teeth

Copy the letters. Let's write

Q ...



Copy the sentence.

Let's write



Draw a picture about crossing the street. Then write a caption for your picture.

TEACHER: Sign

Date

#### Road safety



Colour in the traffic light. Next to each colour, write its name. Then say what the colour tells you to do. Fill in these words in the correct spaces.


wait

stop



Name of colour

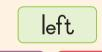
go



What must you do when it is this colour?



Read the sentences, then fill in the missing words.
Put a full stop at the end of each sentence.



stop

right

green

cross

We must look right and left



\_\_\_\_ at the red light

**(** 

Cross when the light is\_\_\_\_\_

Look and left.





Eng HomeL Gr1 B2 TH7.indd 79 2014-08-11 04:08:11 PM

Term 4 – Week 2


### Transport



Look at the picture and talk about what you see.



Mrs Zita drives the Gautrain. It is very fast. I go to school by bus. I get on the bus at the bus stop.





Read the words and listen to the sounds. Then write two sentences in your exercise book using words from the word work box.

fast	best	truck	train	
last	rest	trunk	trust	
past	nest	travel	tree 4	

Date:

Sight words

see the

very

Copy the letters.

**(** 

0,000

R

Copy the sentence.







TEACHER: Sign

**(** 

Date






•

83

Let's speak Look at the picture and talk about what you see.



I walked to the shop.

I saw a fire in the shop.

The firemen rushed to the fire.

They used a long ladder and a long hose.





Date:

ABC Word work

Read the words and listen to the sounds. Then write two sentences in your exercise book using words from the word work box.

fished	washed	jumped
wished	dished	skipped
rushed	walked	hopped

after from give

Sight words

Copy the letters.



S



Copy the sentence.







Let's write

Draw a picture of a fire.

Then write about your picture.



TEACHER: Sign

Date



t's do Talk to your friend about what is happening in these pictures.







Write 3 sentences about these pictures.



Read the sentences, then find and circle the words as shown in the example. Put a full stop at the end of each sentence.


ed	They rushed to the fire.
ed	We walked to the shop
ed	I washed myself
ed	I jumped up and down
ed	I chased my dog







**(** 




TEACHER: Sign

Date

87

Let's speak Look at the picture and talk about what you see.



Yesterday Ann walked to school with Bongi.

They played in the playground.

They jumped and skipped.

They washed their hands.

They liked their lunch.







#### Date:

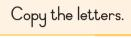


Read the words and listen to the sounds. Then write two sentences in your exercise book using words from the word work box.

liked	skipped	hopped
walked	jumped	wished
played	washed	danced

jump walk wash

Sight words









Write 3 sentences about what you did at school yesterday.





Draw a picture to show what you like to do at school. Then write about your picture.

TEACHER: Sign

**(** 

Date

#### What we do at school

Term 4 – Week 3



Draw a picture of your school friend.

Write a sentence about why you like her or him.



Look at these pictures. Then fill in what the children do at school. Use these words to help you.

writing

reading

playing

singing



Ann is



. Bongi and Ann are



Sam is





. Sam is



Draw a line to help them find their way.

•





TEACHER: Sign

Date


91







After school we played.



Then we washed.



Then we slept.



Let's read

We did our homework.



We brushed our hair and teeth.







wished

fished

dished

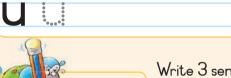
TI

ead the words and listen to the sounds.		
hen write three sentences in your exercise ook using words from the word work box.		
washed brushed		
jumped	cooked	Ó

Sight words every then her

Copy the letters.

baked



Write 3 sentences about what you did after school yesterday.

Draw a picture of one of the things.

cleaned



Write a sentences about one of the pictures.

TEACHER: Sign

•

Date

Term 4 – Week 4



Sing this sonq.



Twinkle, twinkle, little star, How I wonder what you are. Up above the world so high, Like a diamond in the sky. Twinkle, twinkle, little star, How I wonder what you are!



Pretend you and your friend are baby bear and Goldilocks. Decide who will be baby bear and who will be Goldilocks. See who can read these words the fastest. Baby bear must read all the words to help him find his way home. Goldilocks must read all the words to help her find her way home.






Read the sentences, then fill in the missing words. Put a full stop at the end of each sentence.

**(** 

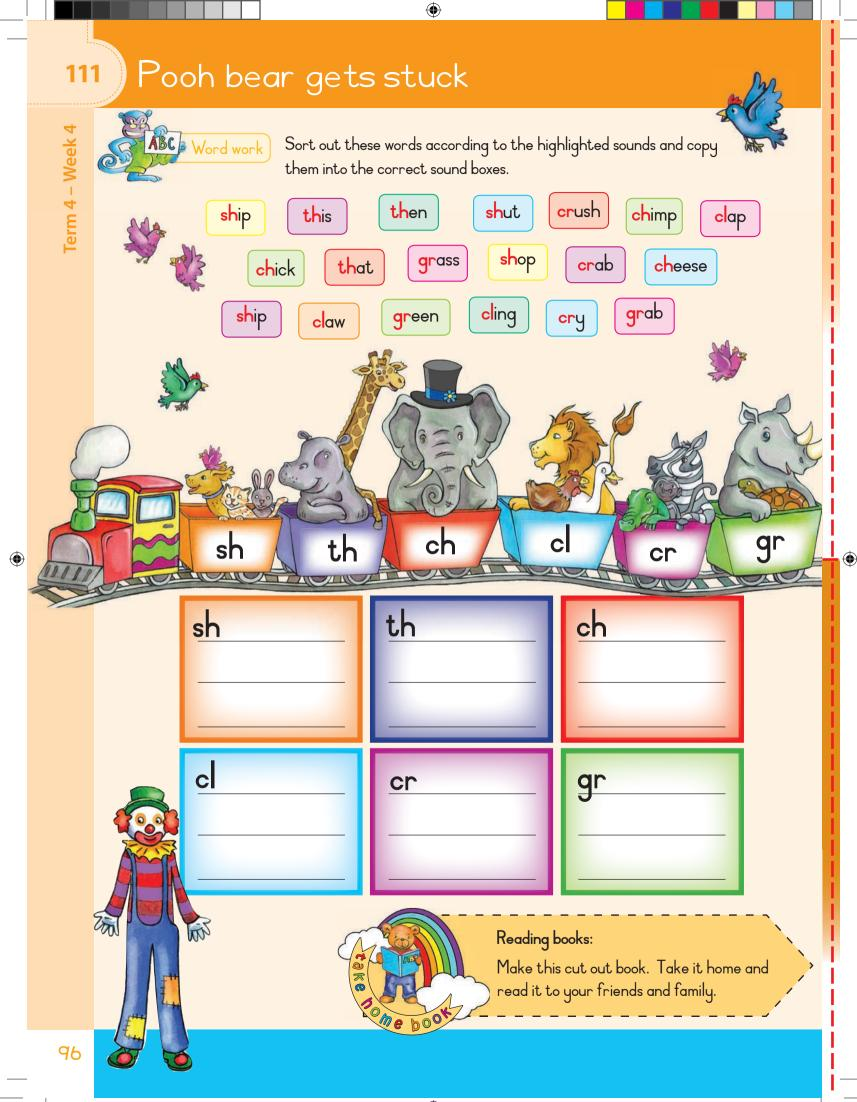
walked	Yesterday I	walked to school.
chased	A big dog _	me.
jumped	I	onto the postbox.
helped	My friend	me.
washed	I	my hands.






**TEACHER: Sign** 

Date





One day Pooh's honey was finished. He licked the bottom of his pot and his head got stuck.

4


You ate too much honey.

You will have to wait for a week until you are thin. Then we will get you out.



And so Pooh bear was stuck in the hole for I week. He could not get in or out.







Pooh came popping out. What did he do? He ran off to get some honey. His tummy was rumbling.

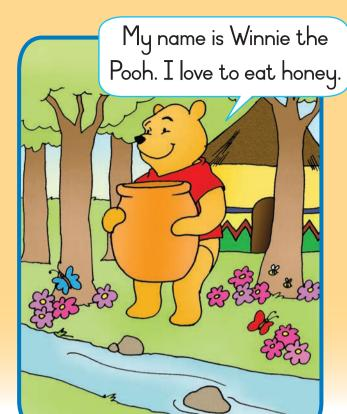


# Pooh bear gets stuck



( |






Pooh's tummy is always hungry for honey.

3


(14)




Winnie the Pooh lives in the forest. He has lots of friends.


Don't worry. Soon you will be free.

Pooh's friends came to visit him every day. Bongi and Chris read stories to him.





One day Pooh climbed a tree to get honey from a beehive. The branch broke and he was stuck in the tree.



I want to visit Rabbit. He has lots of honey.

> Today Pooh went to visit Rabbit in his hole. He could not get down through the door.



The bees will sting him.

Pop the balloon and you will come down.

Every day Pooh was in trouble.



I love this honey.
I only ate ten
bottles of it.



You have finished all my honey. It is all finished.

> Pooh ate all Rabbit's honey. His tummy was very full.





(10)

(b)



Eng HomeL Gr1 B2 TH8.indd 101 2014-08-11 04:07:30 PM

## Weather

Let's speak

Look at the pictures and talk about what you see.

**(** 





A hot day

A cold day





A windy day

A rainy day

ABC Word work

Swimming is fun, we swim in the sun.



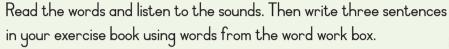
from fly away

Sight words

It's raining and wet, we run with our pet.

Today is so cold, go out if you're bold.

The wind is blowing and my hat is going ...



swimming	blowing
running	going
singing	raining

cold	wind
told	hand
bold	sand

Copy the letters.

Let's write



Copy the sentence.

Let's write



Draw a picture of the weather you like.

Then write a caption about your picture.

TEACHER: Sign

Date

Write a sentence about each picture.





Use these words to complete the sentences.

windy

rainy

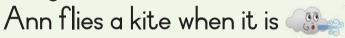
hot

cold

sunny

Jabu likes it when it is

Bongi does not like it when it is 🥮



Jabu and Sam like to swim when it is

You can't swim if it is 🎇



Read the sentences, then find and circle the words as shown in the example. Put a full stop at the end of each sentence.



ing	It is rain(ing.
old	It is cold and I hold my old hat
nd	The wind blows sand on my hand
Ы	The wind is blowing my kite
sh	She runs in the rain to the shop



#### Date:



TEACHER: Sign


Date

105

# It's storming

Term 4 – Week 5

Let's speak Look at the picture and talk about what you see.



They are afraid.

They run to their house.

They are wet.

They shiver and shake.

Ben the dog runs with them.



Read the words and listen to the sounds.

Then write two sentences in your exercise book using words from the word work box.

they	storm	shiver
them	stop	shout
their	stand	shake

Sight words

can and

come



Copy the letters.



W W

Copy the sentence.







Draw a picture of a storm. Write three sentences about your picture.

**TEACHER: Sign** 

Date



Complete these coulouring pictures and then fill in the correct words. Use these words to help you.





It is spring. \_\_\_\_ has a yellow dress.



It is raining. \_\_\_\_ has a green and red umbrella.



It is hot. have strawberry ice cream.



It is cold. \_\_\_\_ have blue hats.



Read the sentences, then fill in the missing words as shown in the example. Put a full stop at the end of each sentence.

She	She has a yellow dress.	
She	has a little dog	a
He	is a boy	
They	play soccer	





Are you a boy or a girl?

boy

girl



I am a

Look at the chart below. Read it with your friend. What do the small pictures mean?

Monday	Tuesday	Wednesday	Thursday	Friday
<u> </u>	00	00	( ) ( ) ( ) ( ) ( ) ( ) ( ) ( ) ( ) ( )	0.0

Talk to your friend and answer these questions. Then write down your answers.

Which day was sunny?	
Which day was windy?	
Which day was cloudy and windy?	
On which day did it rain?	

Draw the weather for the next 5 school days. Start with today and carry on until the chart is filled in.

Monday	Tuesday	Wednesday	Thursday	Friday

TEACHER: Sign

Date

### The seasons

Let's speak

Look at the picture and talk about what you see.




It is summer.



It is autumn.



It is winter.



It is spring.



Fill in the underlined words into the correct spaces

on the next page.

I shiver in winter.

I like summer.

I rush to the dam.

I like to swim.

I <u>rest</u> under the <u>green</u> trees.





Date:



Read the words and listen to the sounds.

Then write two sentences in your exercise book using words from the word work box.

grow	nest	swam	wish
grass	west	swift	rash
green			

Copy the letters.

Let's write

Sight words

an

any

where

XX

Copy the sentence.

Let's write



Draw a picture about your favourite season. Then write a sentence about your picture.

TEACHER: Sign

Date

Term 4 – Week 6

### Days, weeks and months

Let's do

Look at the calendar and then talk to your friend about what you see.

<b>&gt;</b>		N	Vovembe	r		
Sunday	Monday	Tuesday	Wednesday	Thursday	Friday	Saturday
I	2	3	4	5	6	7
8	9	Ю	II	12	13	14
15	16	17	18	19	20	21
22	23	24	25	26	27	28
29	30					



Write answers to these questions.



What month is this calendar for?

How many days are there in this month?

What is the first day?

What is the last day?

How many Sundays are there?

How many Fridays are there?







Read the sentences, then fill in the words as shown in the example. Put full stops at the end of each sentence.

summer

Saturday

winter

We swim in (summer).

It is cold in

The baby birds hatch in

We don't go to school on

spring





Animals are living things. Plants are living things too.
All living things need air, food and water to live.
Tell your friend what living things there are in this picture. Draw a circle around them.





Now fill in what season is shown in the picture.

**TEACHER: Sign** 

Date

113

# 19 Bongi and Ann plant vegetables

Let's speak Look at the picture and talk about what you see.

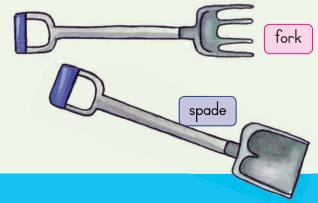


We have a vegetable garden.

We eat from the garden.

We grow beans and carrots.

We get eggs from the hens.





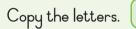




Read the words and listen to the sounds.

Then write two sentences in your exercise book using words from the word work box.

J			
from	grow	tree	
front	green	tractor	
froa	arass	trust	





Sight words

we

from

qive









Write a list of the vegetables that you can see growing in the picture.



Circle the fruit in red and the vegetables in blue. Then write a sentence about your favourite fruit or vegetable.



TEACHER: Sign

Date



#### Planting in our garden 120

Talk to your friend about what Ann and Bongi are doing.











Read the sentences, then fill in the words as shown in the example. Put full stops at the end of each sentence.

water

Bongi and Ann grow carrots and beans.

grow

The plants are

green

They cut the

cheese

We get

from milk

They

their plants every day

grass

#### Date:



Use these words to complete the sentences.

beans

tomatoes

carrots

Bongi and Ann planted \_\_\_





They also grow




Cut out the pictures at the bottom of the page and put them in the correct places on this chart. Then count how many pictures there are in each group. Write your answers on the side of each column.





How many?

=










TEACHER: Sign

Date

Let's speak Look at the picture and talk about what you see.







We see a big elephant.

The lion has big teeth.

The cheetah runs very fast.

The little frogs and rabbits run in the grass.

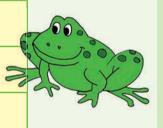


him
has
how
had




Read the words and listen to the sounds. Then write two sentences in your exercise book using words from the word work box.

cheetah	frog	grass	bush
cheese	from	grab	rush
chunk	frost	green	bash





Copy the letters.





Write about what you see in the picture.

TEACHER: Sign

Date

Let's do

Label the different parts of the animals. Use these words to help you.

leg

trunk

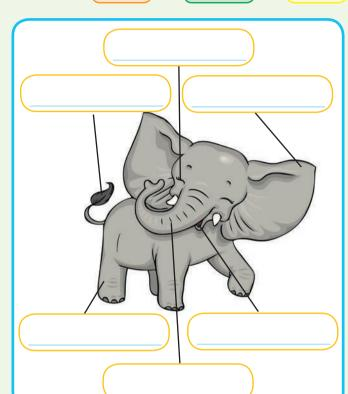
tail


•

ear

eye

mouth





Let's write

How many does each animal have? Fill in the numbers.

Elephant		रिन्ने ।	
legs	The second secon		
eyes			6
ears			•
tail			
trunk			t
mouth		my	m

Rabbit		
legs		
eyes		
ears		
tail		
trunk		
mouth		



Read the sentences, then fill in the words as shown in the example. Put full stops at the end of each sentence.

We go by bus	to see the animals.
The bus	to the animal park
We go	home

Then the lion runs after a

We see a lion

bus

big

buck

back

drives





Finish drawing this picture. Tick off the things when you have drawn them.

Draw the sun.
---------------


Draw a croc in the river.

Draw a tortoise near the rock.

Draw 3 ducks.

Draw a buck drinking water.


Draw a lion near the bush looking at the buck.



TEACHER: Sign

Date

121







Read the words and listen to the sounds.

Then write two sentences in your exercise book using words from the word work box.

when	dish	shell	kick
wheel	wish	shark	sick

Sight words find help go down

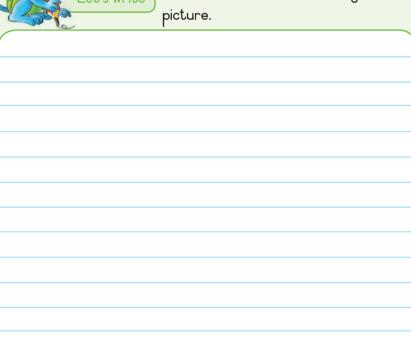
Copy the sentence.






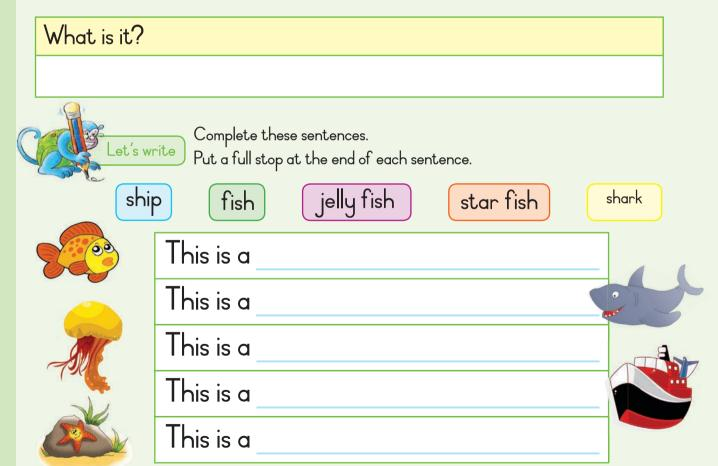
Draw a picture about a sea animal.

Then write a sentence about your





**(** 





Sounds Read the sentences, then find and circle the sounds as shown in the example.


**(** 

sh	The shark shakes the ship.
ch	Cheese is such good food.
wh	What is that?
th	Thanks, that tea was good.
sh	Shh, shh. There is a shark.





Help the children to catch a fish.



TEACHER: Sign


Date

## 125) Bubu the baby elephant gets lost

Let's speak

Look at the pictures and then read the story.





All the elephants were eating. Bubu, the baby elephant, walked away from his family. He walked and walked and walked. He did not hear them call him.

Am I a lion? Do I belong to you?

No. You haven't got big teeth. You can't roar. You must go to your mother.

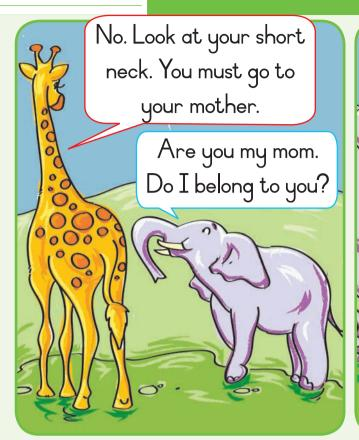
Soon he met a lion.

Am I a hippo? Do I belong to you?


No. You can't swim. You must go to your mother.

So off he went down to the river. Bubu then met a hippo.






On and on he walked until he met the giraffe. He looked up, up at the giraffe.



Do I belong to you?

And he walked and walked until he tripped over a tortoise. He looked down, down at the tortoise.




Do I belong to you?

Bubu began to cry. He walked and walked and soon he met a buck.

TEACHER: Sign

Date



Bubu looked up and saw a big bird in a tree.


Do I belong to you?

No. You can't run fast like me.

And then Bubu was alone. Just then he saw a cheetah in the bush. The cheetah was running very fast.

You must go to your mother.

Do I belong to you?



No. You don't have stripes.
You must go to your mother.

Bubu then saw a zebra.



Do I belong to you? Am I your child?

Bubu, my baby! Where have you been?


Come closer so I can see you better.



The croc wanted to eat Bubu for lunch.



Just then Bubu's mother saw her baby. She pulled Bubu out of the river by his tail.

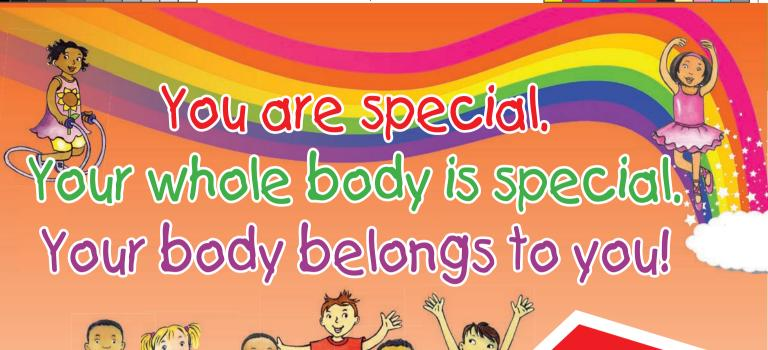


Bubu never went far from his family again. He knew he was not a lion or a hippo. He was not a giraffe or a tortoise or a buck. He was not a bird or a cheetah or a zebra. And he was not a croc.

He was Bubu, and he belonged with the elephants.

**TEACHER: Sign** 

Date





You need to tell someone if anybody touches your private parts.

You need to tell someone if anybody makes you do things that you do not want to do.

### Who to call for help:

Child Line: 0800 05 55 55

**SAPS Crime Stop: 086 00 10111** 

**SAPS Emergency Number: 10111** 

Life Line: 0861 322 322

Child Protection Unit: 012 393 2359/2362/2363


$\overline{}$
<del>(4)</del>
•


	The	cat	and	page 3
	the	rat	ran.	
	I	wish	I	
	had	a	fish	L agad
	We	have	fun	Page II
	in	the	sun.	
	It	is	such.	page 15
	fun	to	play.	
	We	run	fast.	0
	Ben	comes	last.	Plage 19
	She	is	at	page 23
	the	shop.		
	They	read	а	
	thick	book	   	page 27











Eng HomeL Gr1 B2 TH9\_CutOuts.indd 136

•