



Mrs Angie Motshekga, Minister of Basic Education



Dr Reginah Mhaule, Deputy Minister of Basic Education

These workbooks have been developed for the children of South Africa under the leadership of the Minister of Basic Education, Mrs Angie Motshekga, and the Deputy Minister of Basic Education, Dr Reginah Mhaule.

The Rainbow Workbooks form part of the Department of Basic Education's range of interventions aimed at improving the performance of South African learners in the first six grades. As one of the priorities of the Government's Plan of Action, this project has been made possible by the generous funding of the National Treasury. This has enabled the Department to make these workbooks, in all the official languages, available at no cost.

We hope that teachers will find these workbooks useful in their everyday teaching and in ensuring that their learners cover the curriculum. We have taken care to guide the teacher through each of the activities by the inclusion of icons that indicate what it is that the learner should do.

We sincerely hope that children will enjoy working through the book as they grow and learn, and that you, the teacher, will share their pleasure.

We wish you and your learners every success in using these workbooks.

#### Published by the Department of Basic Education 222 Struben Street Pretoria South Africa © Department of Basic Education Eleventh edition 2021

### ISBN 978-1-4315-0196-0

This book may not be sold.

The Department of Basic Education has made every effort to trace copyright holders but if any have been inadvertently overlooked, the Department will be pleased to make the necessary arrangements at the first opportunity

# TO HELP PREVENT THE SPREAD OF CORONAVIRUS WASH YOUR HANDS WITH SCAP REGULARLY.

Washing hands with soap and water is one of the World Health Organization (W.H.O.) recommended measures to help reduce risk of coronavirus\* infection





## WASH YOUR HANDS ON THESE COCASIONS:

Before breakfast.	6 When cari
2 Before lunch.	7 When han
<b>3</b> Before dinner.	8 After hand
After using the loo.	9 And keep
<b>5</b> After coughing and sneezing.	After touc





\*Washing hands with soap and water or use of an alcohol-based hand sanitizer is one of the World Health Organization (W.H.O.) recommended measures t Please follow additional guidelines recommended by health authorities like W.H.O. & C.D.C./local health authoriti

### **THE CORRECT WAY TO WASH YOUR HANDS:**



for the sick

are visibly dirty

ole body clean by bathing every day

ng surfaces that many people have touched

Frequent handwashing with soap

nstant germ-kill with alcohol-based sanitiser when out of home

Go to the doctor when you have a cold, a cough or a fever

Home rest if you are feeling unwell

issues and masks to be used when you cough or sneeze






Kids!

Here's an easy way to emember when to wash

with soap



1) A new girl a	9: Friends			8 Friends at	: weeks
Listen & Speak: Reading:	Talk about the picture. Paste the word cards to match the sentence.	Writing:	Trace the letter <b>a</b> . Match the words with pictures.		C Talk about the p Paste the word of the correct space
Writing:	The letter <b>S</b> . Trace and copy the	5 Greeting fri	iends 10		The letter <b>p</b> . Trace and then o
	sentence.		: Hello, how old are you?		sentence.
2 Sisi and Sa	m A	Sounds:	Paste animal stickers to show small and big.	9 The pink p	ia
	Ask "what is this?"		Clap the names of the animals.	Reading:	Paste the word of
Sounds:	Read the words (the <b>S</b> sound). Paste the word cards to	Writing:	Trace the letters (a and s).	Sounds:	match the sente Clap the words. Read the words
Ŭ	match the sentence.	6 Friends go	shopping 12		sound).
Writing:	Trace and find.		Talk about the picture.		Identify the pictor have the p sour
3 Sam is sick	6	Sounds:	Paste the word cards to	Writing:	Match the words
Listen & Speak:	Look at the pictures.		match the sentence. The letter <b>t</b> .		pictures.
	Tell your friend the story. Ask "What is this?"		Trace and then copy the	10 Colours a	nd Numbers
Reading:	Paste the word cards to		sentence.	Writing:	Circle the correct
Writing:	match the sentence. The letter <b>a</b> .	7 Big and sm	all 14	Listen & speal	and numbers. c: Say the names
winnig.	Trace and copy a sentence.		Identify big and small. Paste the word cards to match the sentence.		days of the wee Count the numb calendar.
4) Sam has an	apple 8	Sounds:	Read the words (the t		Calellual.
Reading:	Paste the word cards to	Writing:	sound). Write captions for		
Cauradau	match the sentence.	witting.	pictures.	2 15	2 20
Sounds:	Read the words (the <b>a</b> sound). Track the letter <b>a</b> to the		Trace the words and then draw pictures to match.		2X
11 We learn to	10: It is good         swim       22         Speak about the picture.	15 Day and Nig			weeks (
Writing:	The letter <b>i</b> . Copy a sentence.		Identify night and day activities. Singular and plural.	Sounds:	match the sente Read the words sounds).
Thelesun	d 24	Writing:	Draw yourself.	Writing:	Fill in the letter
12 The i-sound	и <u>с</u> т				that the words n
Reading:	Paste the word cards to	16 It's cold	32		pictures.
			<b>32</b> : Talk about the picture.		Track and trace
Reading:	Paste the word cards to match the sentence. Read the words (the i sound).		: Talk about the picture. Trace and copy the		
Reading: Sounds:	Paste the word cards to match the sentence. Read the words (the i sound). Identify pictures with the i sound.	Listen & Speak	: Talk about the picture.	20 Weather	Track and trace k: Talk about weat
Reading:	Paste the word cards to match the sentence. Read the words (the i sound). Identify pictures with the i sound. Fill in the letter i to	Listen & Speak Writing:	: Talk about the picture. Trace and copy the sentence. The letter <b>n</b> .	20 Weather Listen & speal	Track and trace : Talk about weat pictures.
Reading: Sounds: Writing:	Paste the word cards to match the sentence. Read the words (the i sound). Identify pictures with the i sound. Fill in the letter i to complete words. What is this? What colour	Listen & Speak Writing: 17 The b-soun	: Talk about the picture. Trace and copy the sentence. The letter <b>n</b> . 34	20 Weather Listen & speal	Track and trace x: Talk about weat pictures. Match the pictu weather symbol
Reading: Sounds: Writing:	Paste the word cards to match the sentence. Read the words (the i sound). Identify pictures with the i sound. Fill in the letter i to complete words.	Listen & Speak Writing: 17 The b-soun Reading:	: Talk about the picture. Trace and copy the sentence. The letter <b>n</b> . <b>Id</b> 34 Paste the word cards to match the sentence.	20 Weather Listen & speal	<ul> <li>Track and trace</li> <li>Talk about weat pictures.</li> <li>Match the pictur weather symbol Copy the name</li> </ul>
Reading: Sounds: Writing: Listen & Speak	Paste the word cards to match the sentence. Read the words (the i sound). Identify pictures with the i sound. Fill in the letter i to complete words. What is this? What colour	Listen & Speak Writing: 17 The b-soun Reading: Sounds:	: Talk about the picture. Trace and copy the sentence. The letter <b>n</b> . <b>Id</b> 34 Paste the word cards to match the sentence. Read the words (the <b>b</b>	20 Weather Listen & speal	Track and trace x: Talk about weat pictures. Match the pictu weather symbol
Reading: Sounds: Writing: Listen & Speak	Paste the word cards to match the sentence. Read the words (the i sound). Identify pictures with the i sound. Fill in the letter i to complete words. What is this? What colour is this? I like 26 Talk about the picture.	Listen & Speak Writing: 17 The b-soun Reading: Sounds:	: Talk about the picture. Trace and copy the sentence. The letter <b>n</b> . <b>Id</b> 34 Paste the word cards to match the sentence. Read the words (the <b>b</b> sound). Match the words with	20 Weather Listen & speal	Track and trace x: Talk about weat pictures. Match the pictur weather symbol Copy the names
Reading: Sounds: Writing: Listen & Speak	Paste the word cards to match the sentence. Read the words (the i sound). Identify pictures with the i sound. Fill in the letter i to complete words. What is this? What colour is this? I like 26	Listen & Speak Writing: 17 The b-soun Reading: Sounds:	<ul> <li>Talk about the picture. Trace and copy the sentence. The letter n.</li> <li>ad 34</li> <li>Paste the word cards to match the sentence. Read the words (the b sound).</li> </ul>	20 Weather Listen & speal	<ul> <li>Track and trace</li> <li>Talk about weat pictures.</li> <li>Match the pictu weather symbo Copy the name</li> </ul>
Reading: Sounds: Writing: Listen & Speak We play Listen & Speak Writing:	Paste the word cards to match the sentence. Read the words (the i sound). Identify pictures with the i sound. Fill in the letter i to complete words. What is this? What colour is this? I like 26 Talk about the picture. The letter n. Trace and copy the sentence.	Listen & Speak Writing: 17 The b-soun Reading: Sounds: Writing:	: Talk about the picture. Trace and copy the sentence. The letter <b>n</b> . <b>Id 34</b> Paste the word cards to match the sentence. Read the words (the <b>b</b> sound). Match the words with pictures. Write captions for pictures.	20 Weather Listen & speal Writing:	<ul> <li>Track and trace</li> <li>Talk about weat pictures.</li> <li>Match the pictu weather symbo Copy the name</li> </ul>
Reading: Sounds: Writing: Listen & Speak <b>We play</b> Listen & Speak Writing:	Paste the word cards to match the sentence. Read the words (the i sound). Identify pictures with the i sound. Fill in the letter i to complete words. What is this? What colour is this? I like 26 Talk about the picture. The letter n. Trace and copy the sentence.	Listen & Speak Writing: 17 The b-soun Reading: Sounds: Writing: 18 It's rainy	: Talk about the picture. Trace and copy the sentence. The letter <b>n</b> . <b>Id 34</b> Paste the word cards to match the sentence. Read the words (the <b>b</b> sound). Match the words with pictures. Write captions for	20 Weather Listen & speal Writing:	<ul> <li>Track and trace</li> <li>Talk about weat pictures.</li> <li>Match the pictur weather symbol Copy the name</li> </ul>
Reading: Sounds: Writing: Listen & Speak Writing: Listen & Speak Writing: Night walks Listen & Speak Sing:	Paste the word cards to match the sentence. Read the words (the i sound). Identify pictures with the i sound. Fill in the letter i to complete words. What is this? What colour is this? I like 26 Talk about the picture. The letter n. Trace and copy the sentence. 28 Talk about the picture. Twinkle twinkle little star.	Listen & Speak Writing: <b>17 The b-soun</b> Reading: Sounds: Writing: <b>18 It's rainy</b> Listen & Speak	<ul> <li>Talk about the picture. Trace and copy the sentence. The letter n.</li> <li>ad 34</li> <li>Paste the word cards to match the sentence. Read the words (the b sound). Match the words with pictures.</li> <li>Write captions for pictures.</li> <li>36</li> <li>Talk about the picture story.</li> </ul>	20 Weather Listen & speal Writing:	<ul> <li>Track and trace</li> <li>Talk about weat pictures.</li> <li>Match the pictu weather symbo Copy the name</li> </ul>
Reading: Sounds: Writing: Listen & Speak <b>We play</b> Listen & Speak Writing: <b>Might walks</b> Listen & Speak	Paste the word cards to match the sentence. Read the words (the i sound). Identify pictures with the i sound. Fill in the letter i to complete words. What is this? What colour is this? I like 26 Talk about the picture. The letter n. Trace and copy the sentence. 28 Talk about the picture.	Listen & Speak Writing: 17 The b-soun Reading: Sounds: Writing: 18 It's rainy	<ul> <li>Talk about the picture. Trace and copy the sentence. The letter n.</li> <li>ad</li> <li>Paste the word cards to match the sentence. Read the words (the b sound). Match the words with pictures. Write captions for pictures.</li> <li>Talk about the picture</li> </ul>	20 Weather Listen & speal Writing:	<ul> <li>Track and trace</li> <li>Talk about weat pictures.</li> <li>Match the pictu weather symbo Copy the name</li> </ul>

ii

FAL Gr1 Bk2 2015.indb 2

#### **Theme 11: Animals** 21 A goat eats my garden 42 26 Who helps us Writing: The letter g. Listen & Speak: Talk about the picture. Copy the sentence. Listen & Speak: Saying no.

44

46

62

64

68

#### 22 The g-sound Sounds: The g sound.

Writing: The letter o. Trace and copy a sentence. 23 Sea animals Listen & Speak: Talk about the picture.

Name the sea animals. Writing: The letter o. Trace and copy the sentence.

#### 24 The o-sound 48 Reading: Paste the word cards to match the sentence. Sounds: The **O** sound Match words with pictures. Writing: Draw a happy and angry face.

25 Five little elephants balancing 50

Writina:

۲

Listen & Speak: Talk about the picture. Sing a song. Count to five. The letter e. Trace and copy a sentence

## Theme 12: About town

31 Shopping Listen & Speak: Talk about the picture. Talk about shopping. Writing: The letter U. Trace the sentence and then copy it.

32) The u- and r-sounds Listen & Speak: Shopping vocabulary. Writing: The letter **u**. Writing Trace and copy a sentence.

33 We go to town 66 Listen & Speak: Talk about the picture. Writing: Trace and copy a sentence. The letters **u** and **r**.

#### (34) The library Listen & Speak: Talk about the picture. Sounds: The alphabet. Writing: The letter k Trace and copy the sentence.

28) Fetc	h my ca	it
Listen	& Speak:	Look at the pic tell the story. Answer questi the story.
Writin	g:	The letter <b>f</b> . Trace and cop sentence.

35 The k-and d-sounds

36 The months of the year

37 The j- and l-sounds

Sounds:

Reading:

Writing:

Writing:

Writing:

Reading:

Writing:

Writing:

(38) Christmas time

Listen & Speak: Sing a song

#### 52 Say what work they do. Writing: The letter h. Trace and copy the sentence. 27 The h-sound 54 Reading: Paste the word cards to match sentence.

۲

Read the words (the h Sounds: sound). Writing: Complete the words. Match words with pictures. Identify pictures that have the h sound. Listen & Speak: Sort animals.

### 56 ctures and

ions about by the

The **k** and **d** sounds.

match the sentence.

and d)

Listen & Speak: Talk about the calendar.

them.

The letter j.

the calendar.

The letters | and |

Paste the word cards to

Identify the first letters (k

Match words and pictures.

Answer questions about

Match words and pictures.

Paste in the word cards to match the sentence

Cut out cards and write on

Talk about the picture. The letters x, y and z.

Trace and copy the sentence.

# Term 4: weeks 1–5

Paste in the word cards to

match the sentence.

Read the words (the f

29 The f-sound

Reading:

Sounds:

61

70

72

74

76

Sounds: Writing:	Read the words (the <b>f</b> sound). Match words and pictures. Trace and find.
30 <b>Opposites</b> Listen & Speak:	60 Look at the opposites in the pictures.
6.0	
X	
Term 4:	weeks 6–10
39 The c- and	
Reading: Writing:	Identify the pictures that have the c sound. Match words and pictures. The letters c and w
-	have the C sound.
-	have the <b>C</b> sound. Match words and pictures.
-	have the <b>C</b> sound. Match words and pictures.
-	have the <b>C</b> sound. Match words and pictures.
-	have the <b>C</b> sound. Match words and pictures.
-	have the <b>C</b> sound. Match words and pictures.
-	have the <b>C</b> sound. Match words and pictures.

۲

# THEME 9. Friends A new girl at school Term 3 – Week 1-5 How do you think Sisi feels on her first Look at the picture et's talk day at a new school? and talk about what How did you feel when you started school? you see. I am Sisi. I am Sam. ۲ eacher reads stand Sisi is a new girl at school. Sisi sits with Sam. desk dre<mark>ss</mark> dustbin

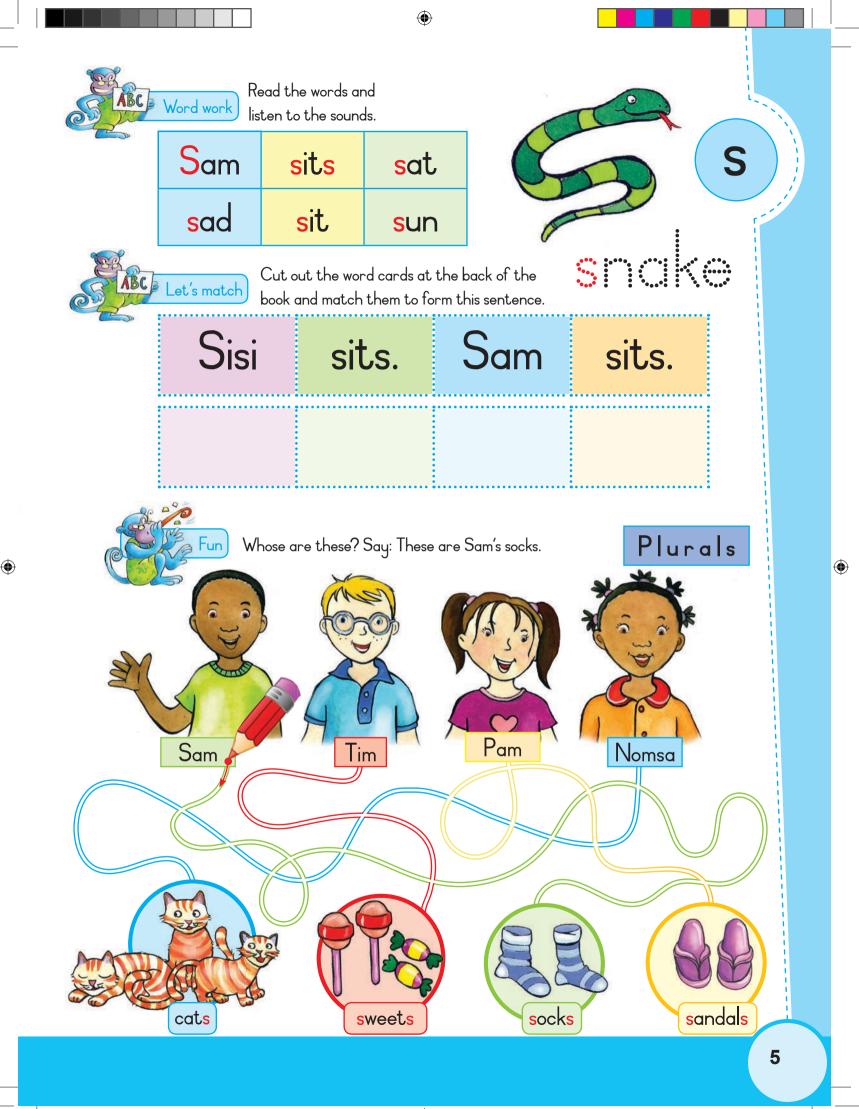
۲

۲

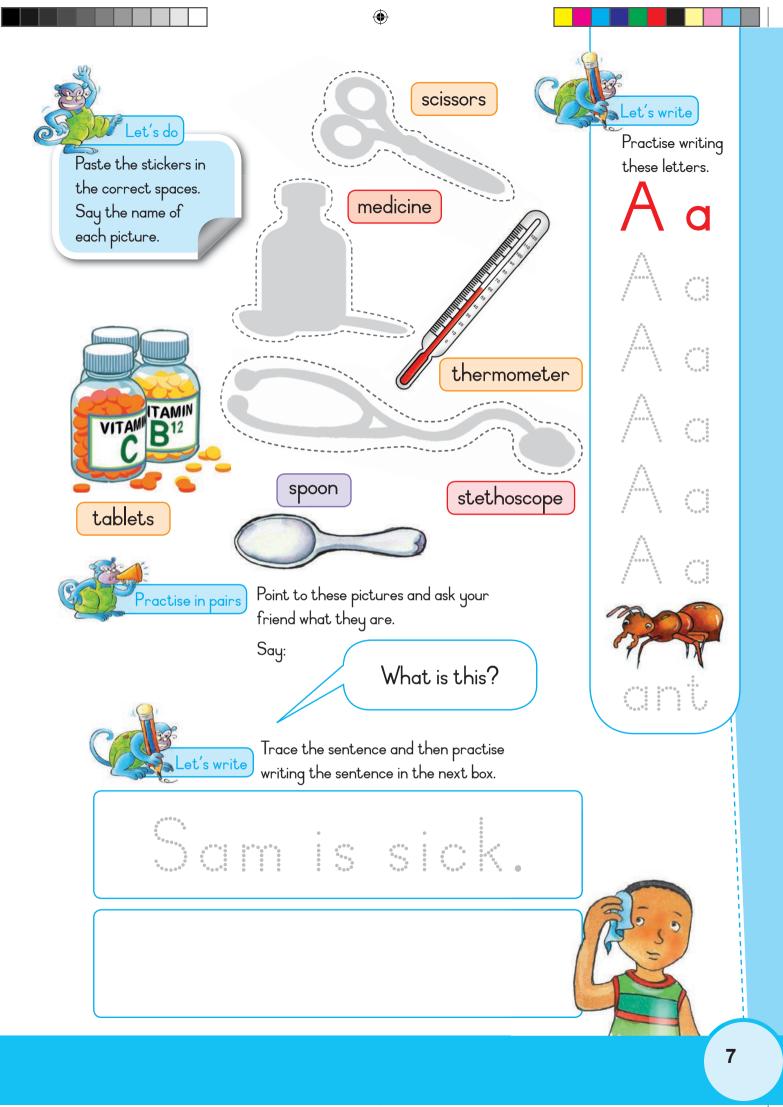
2



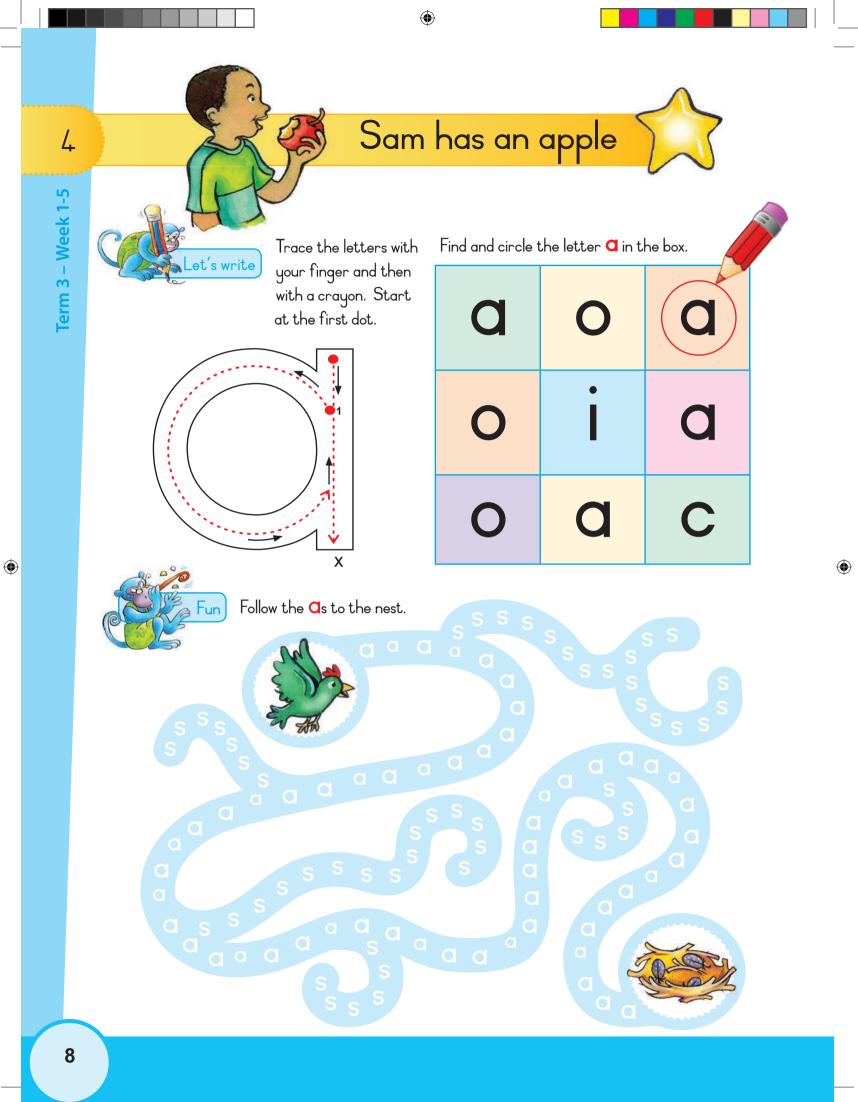




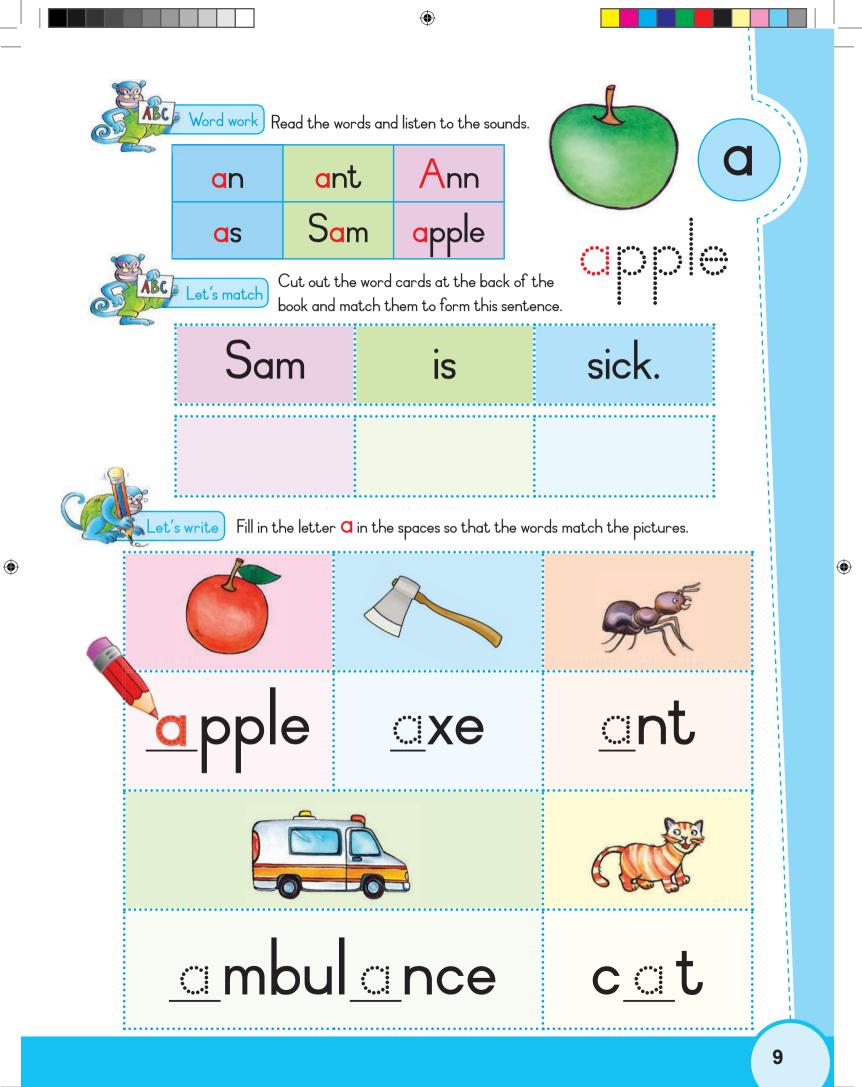


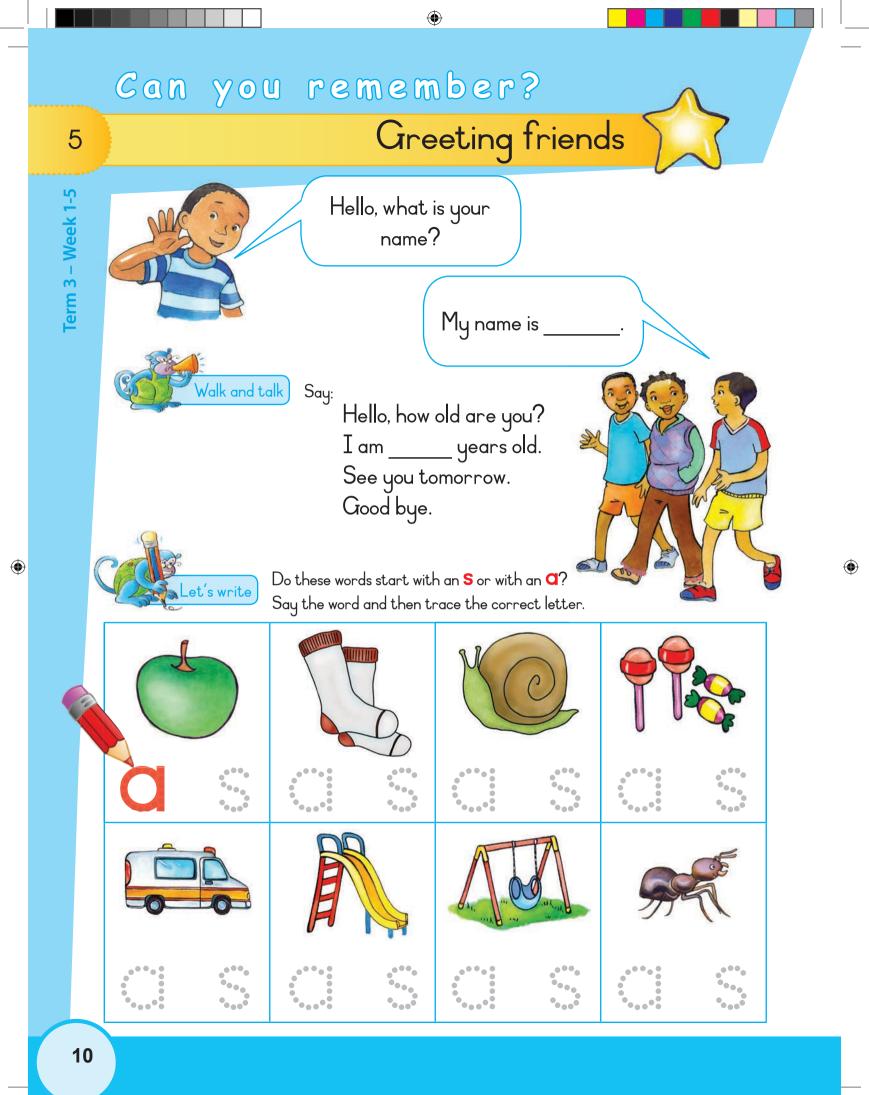


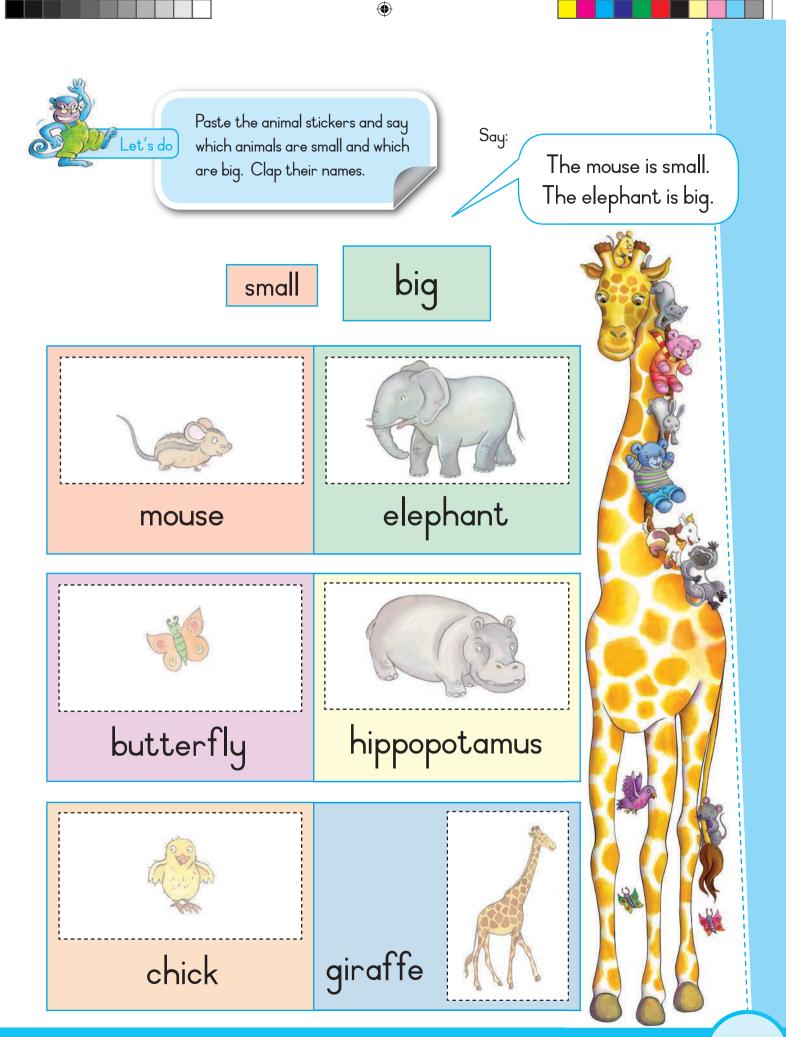
۲

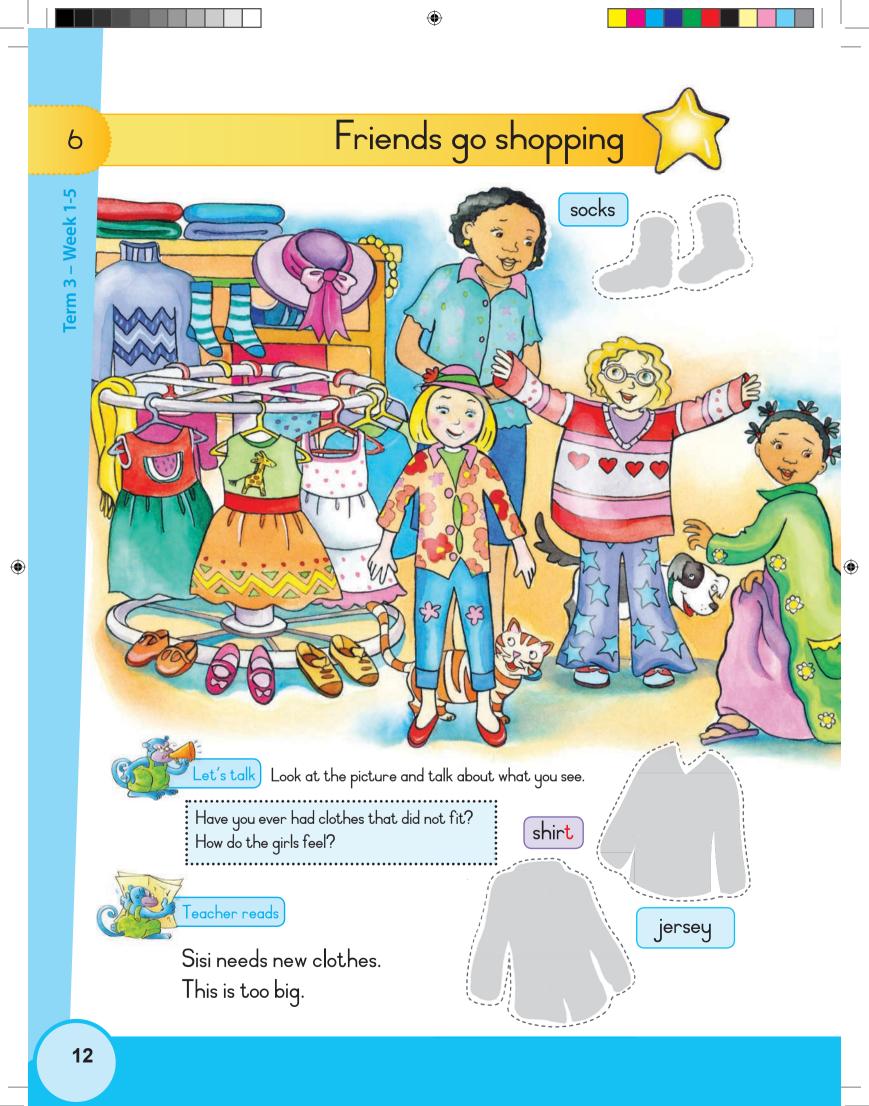


FAL Gr1 Bk2 2015.indb 8

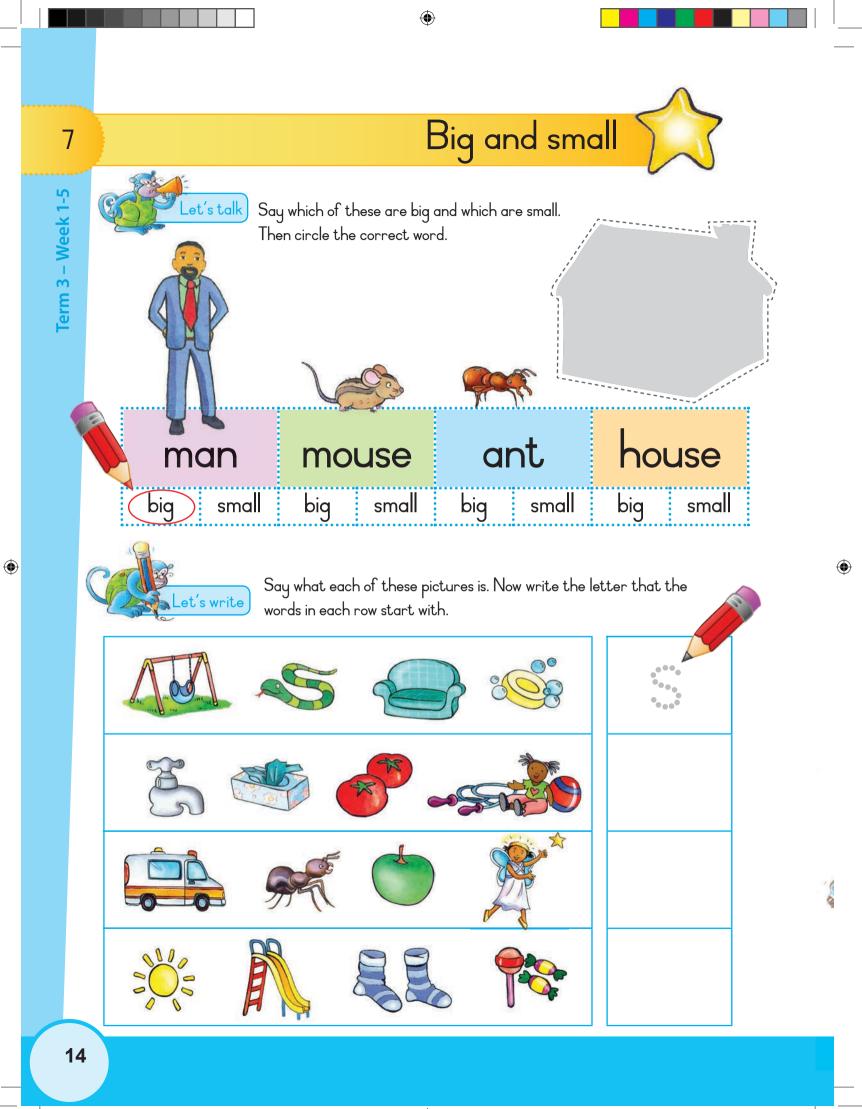




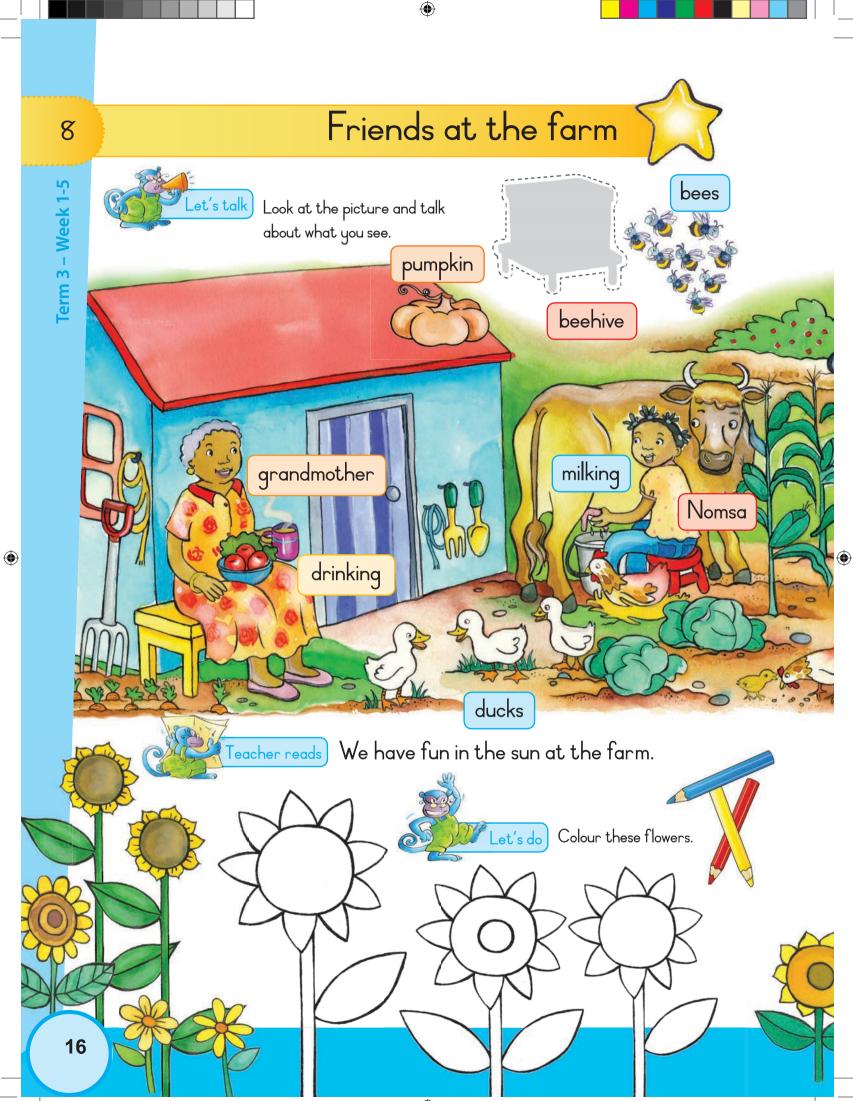


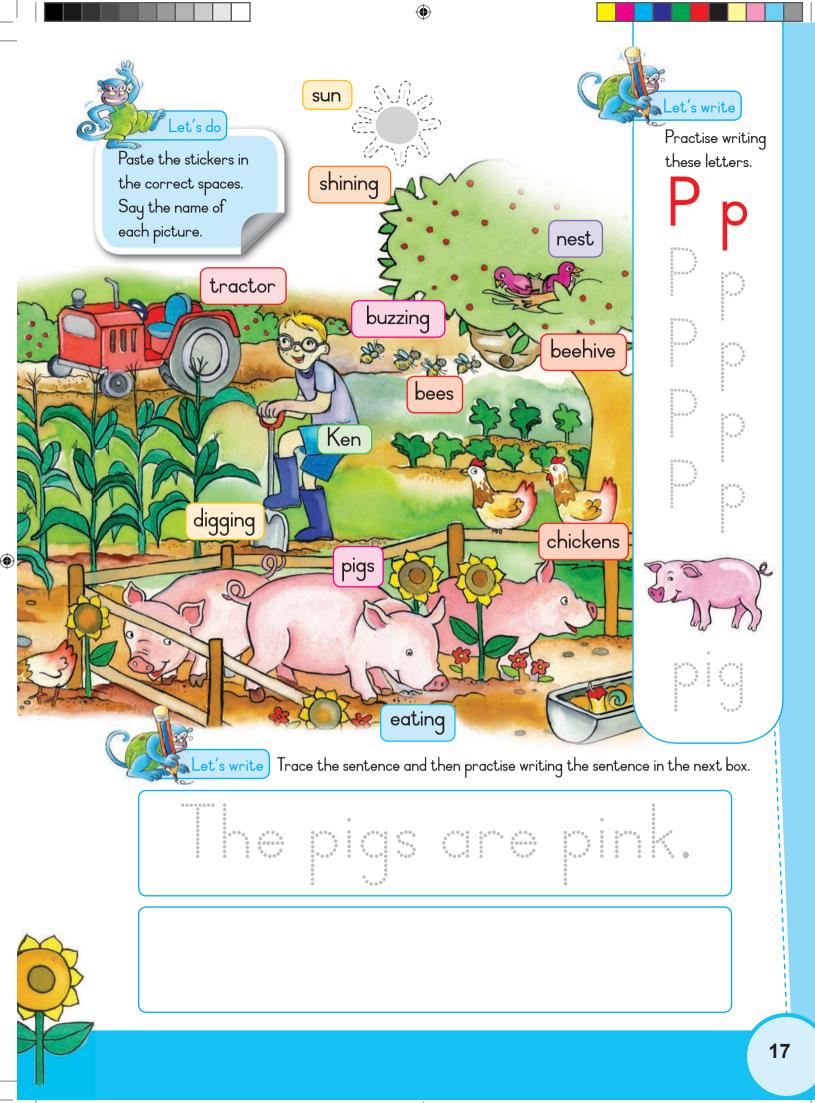




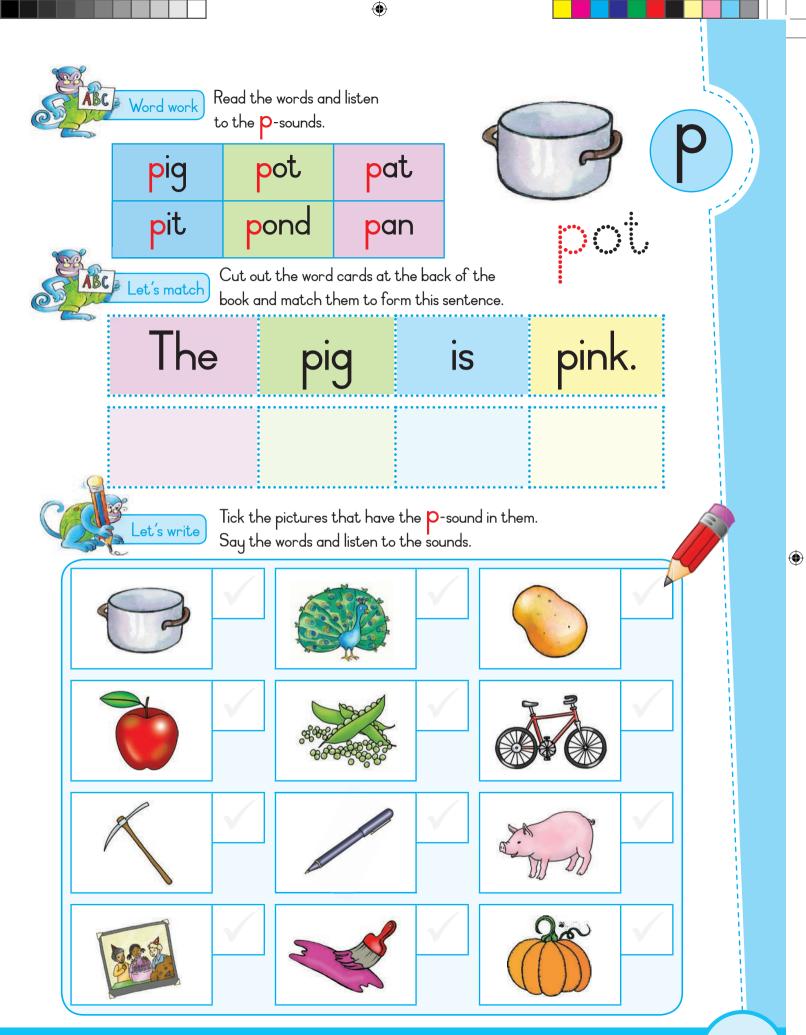








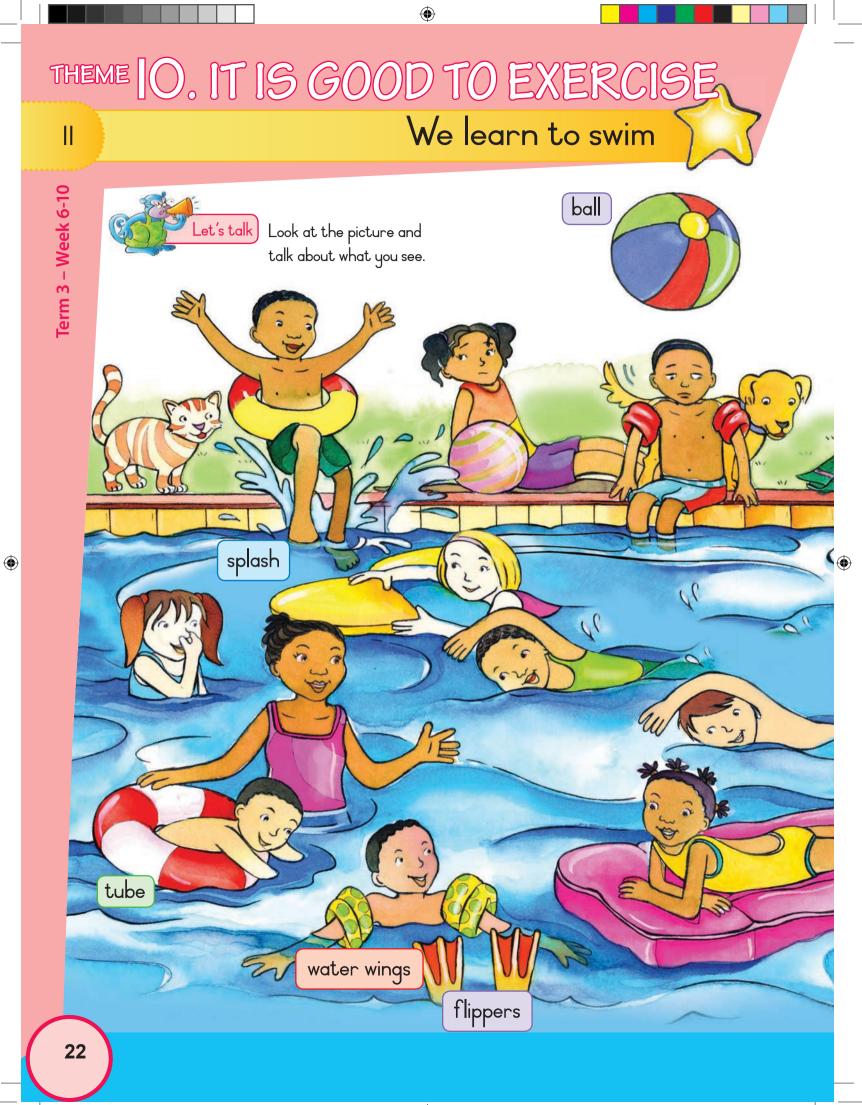




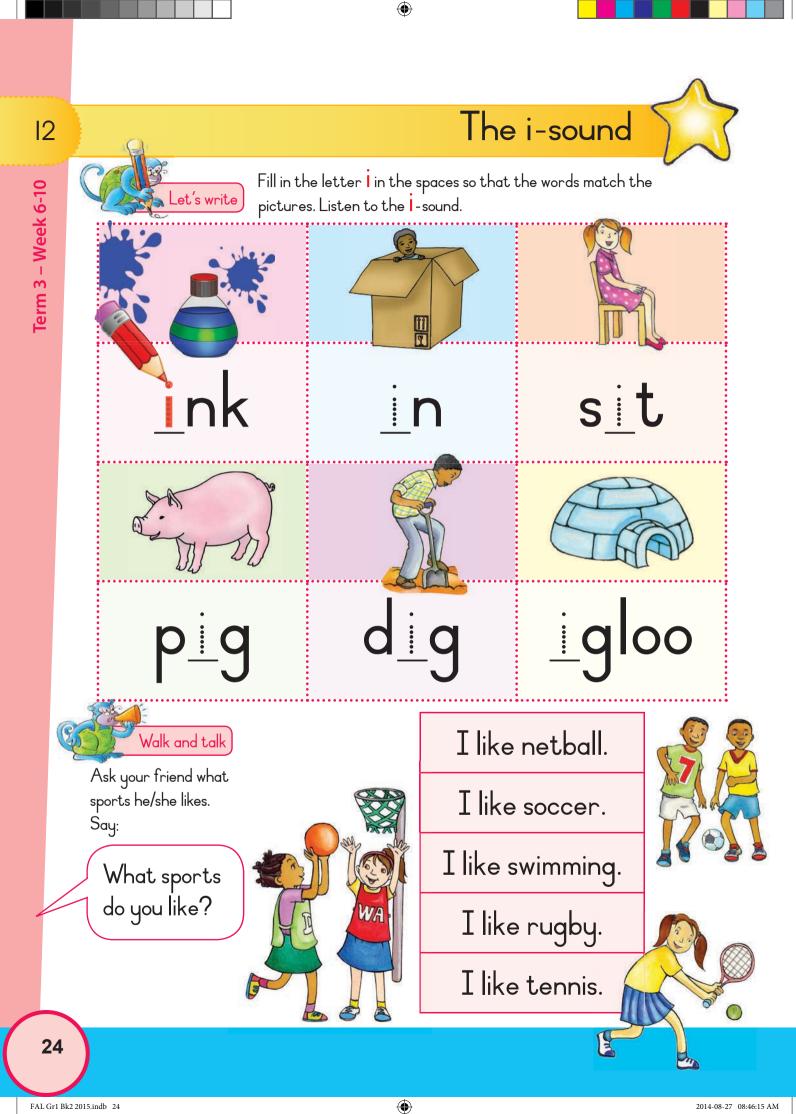
( )



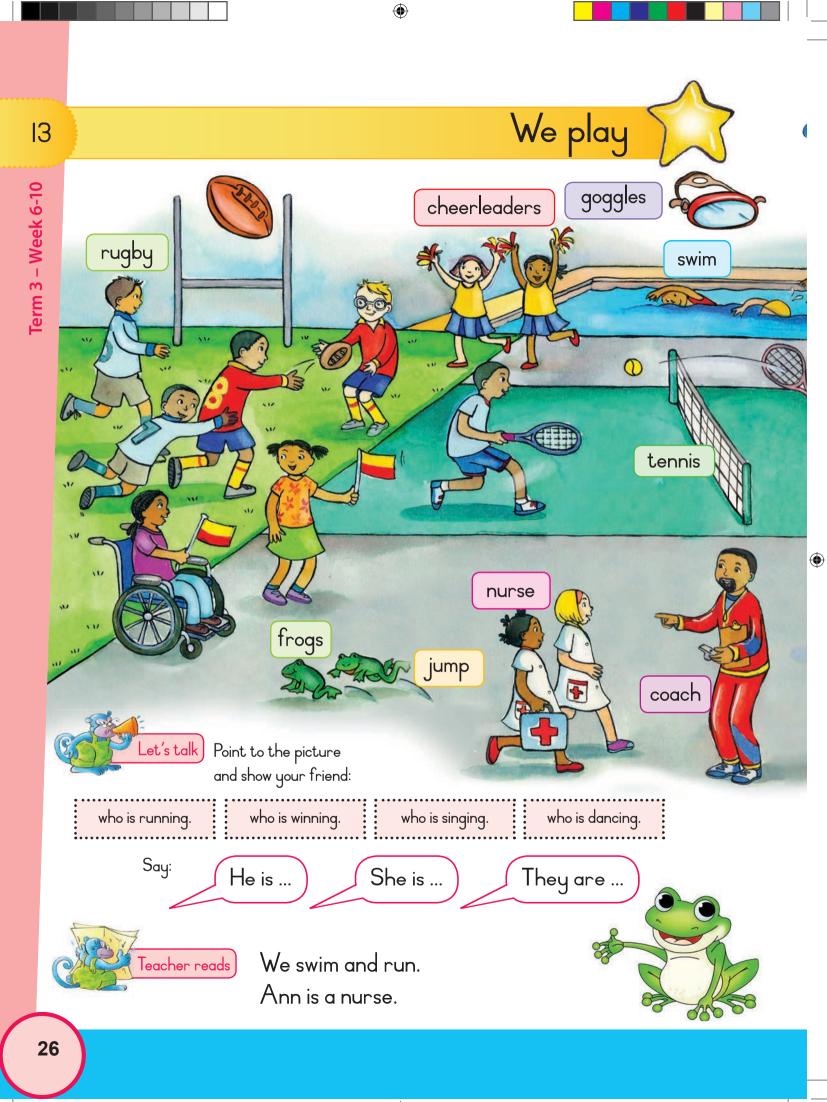








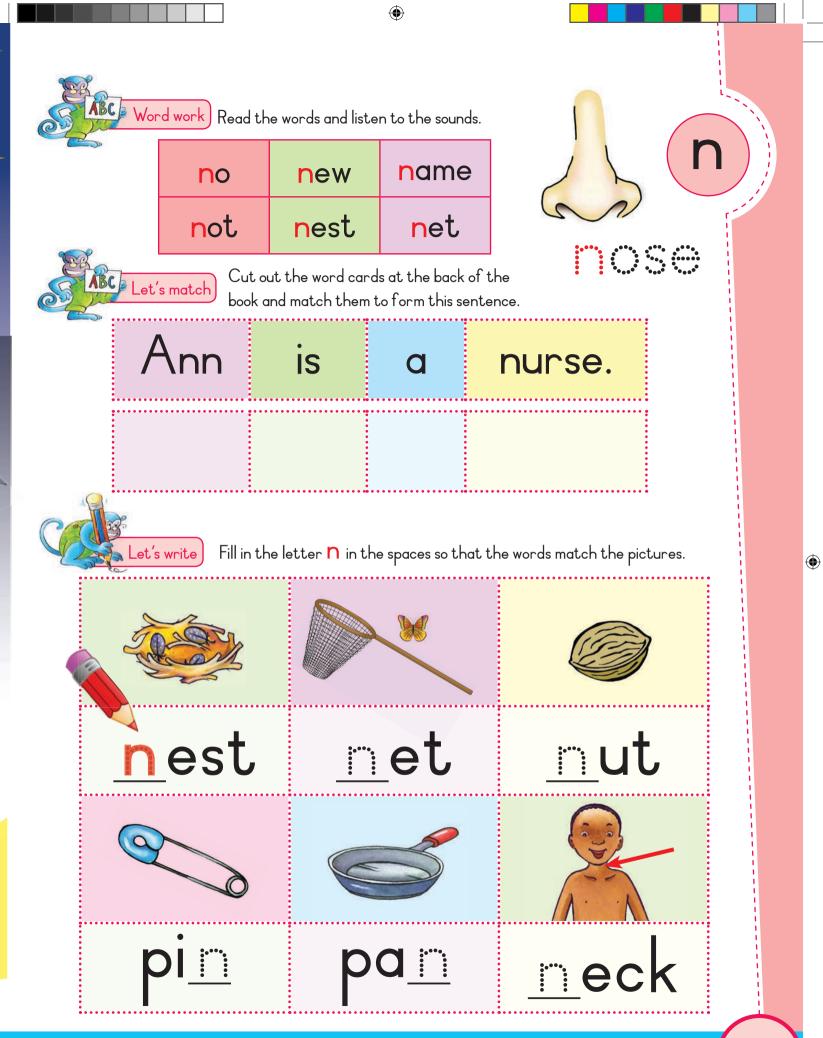






FAL Gr1Bk2 Theme 2 2015.indd 27







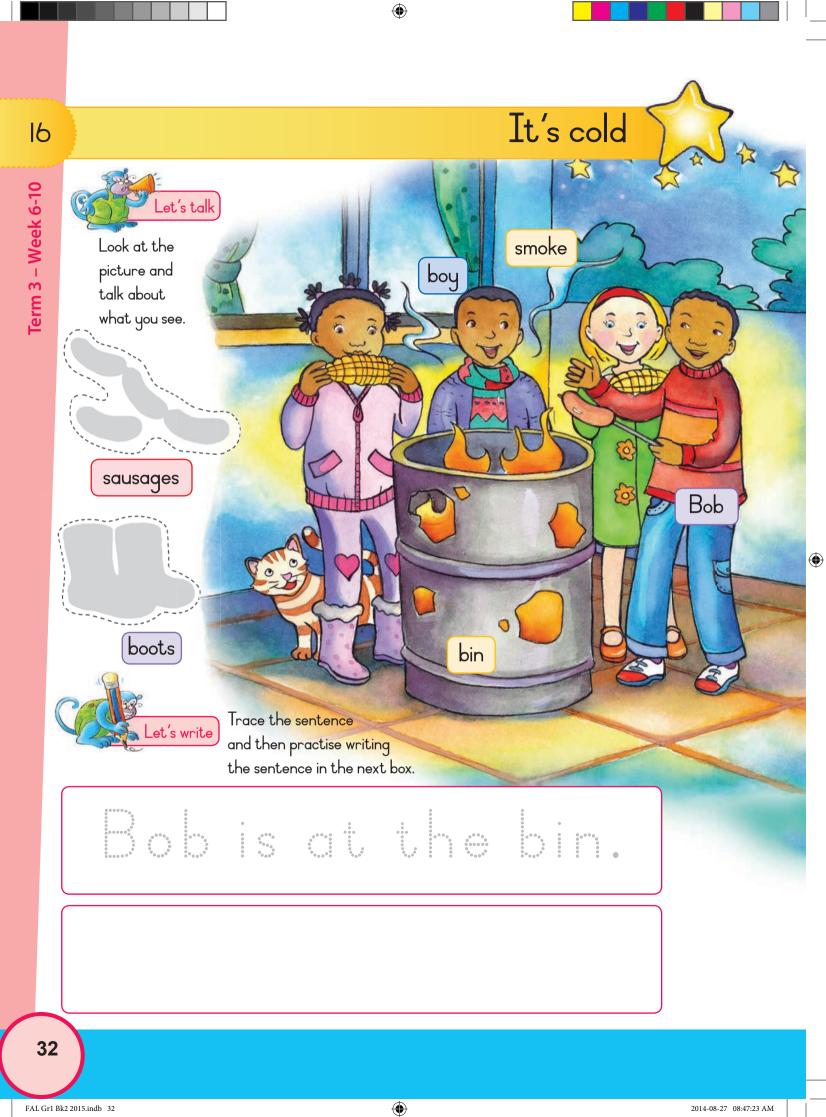
۲



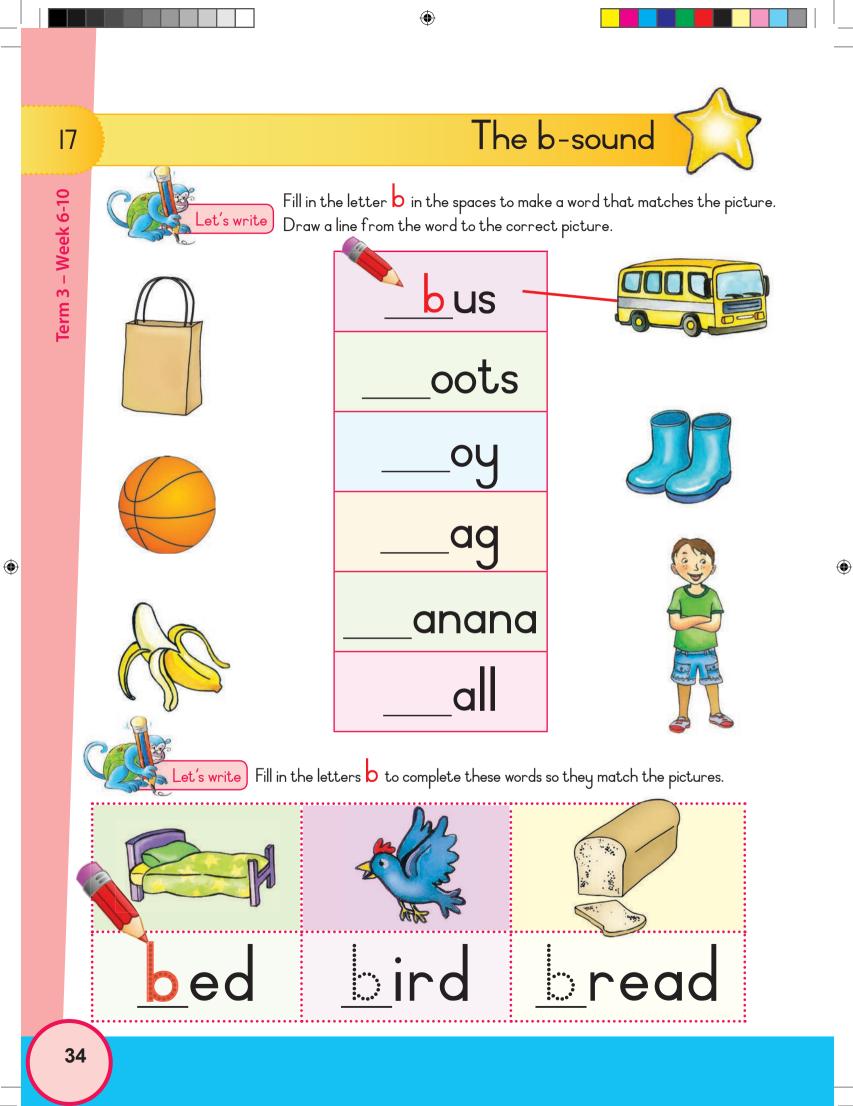
FAL Gr1 Bk2 2015.indb 31

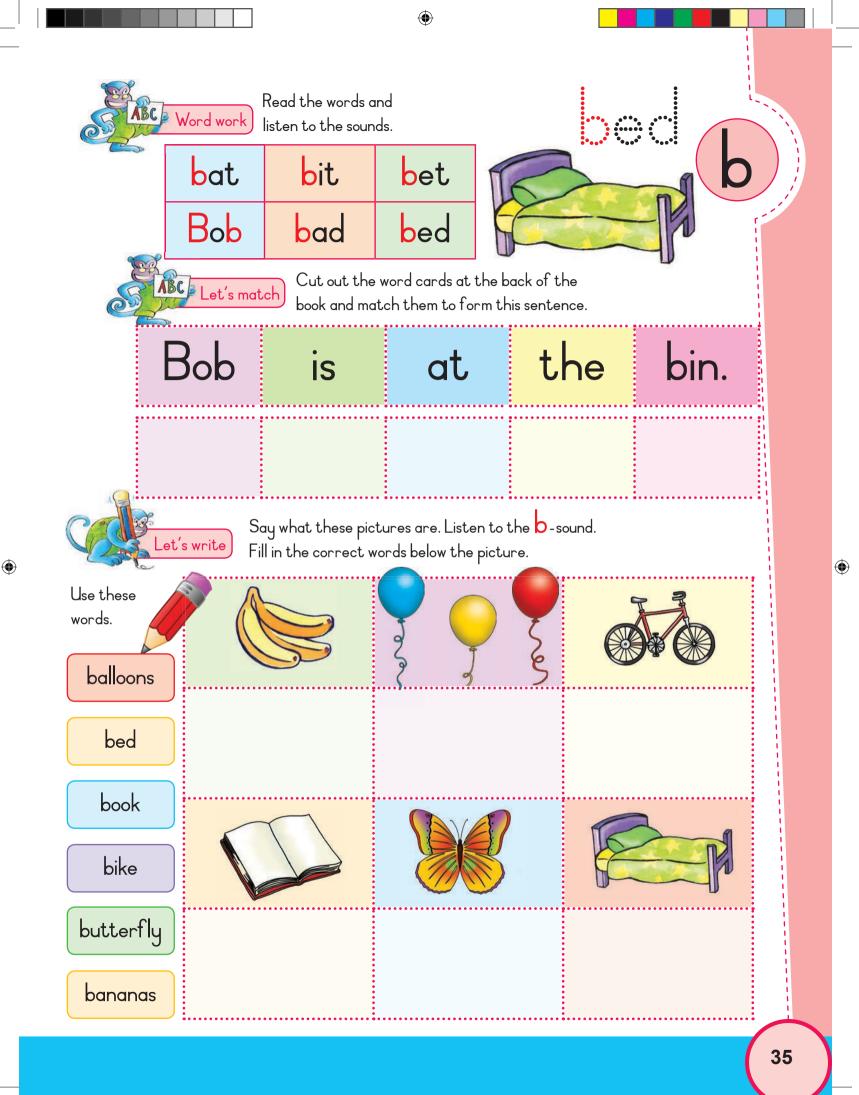
۲

۲

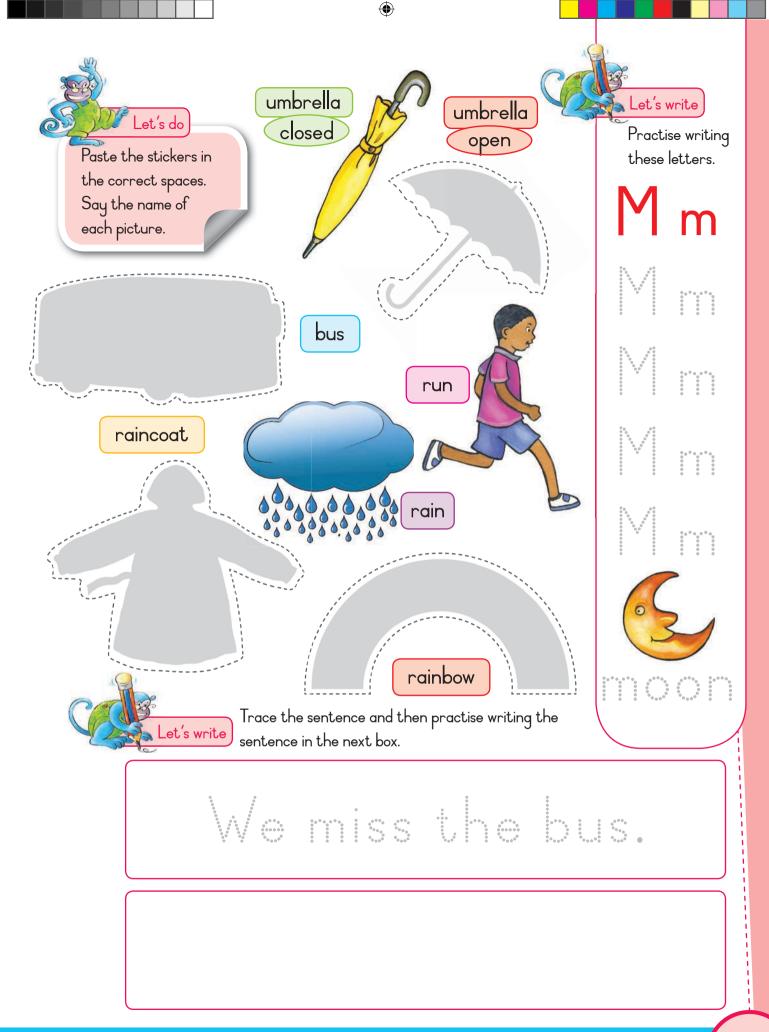


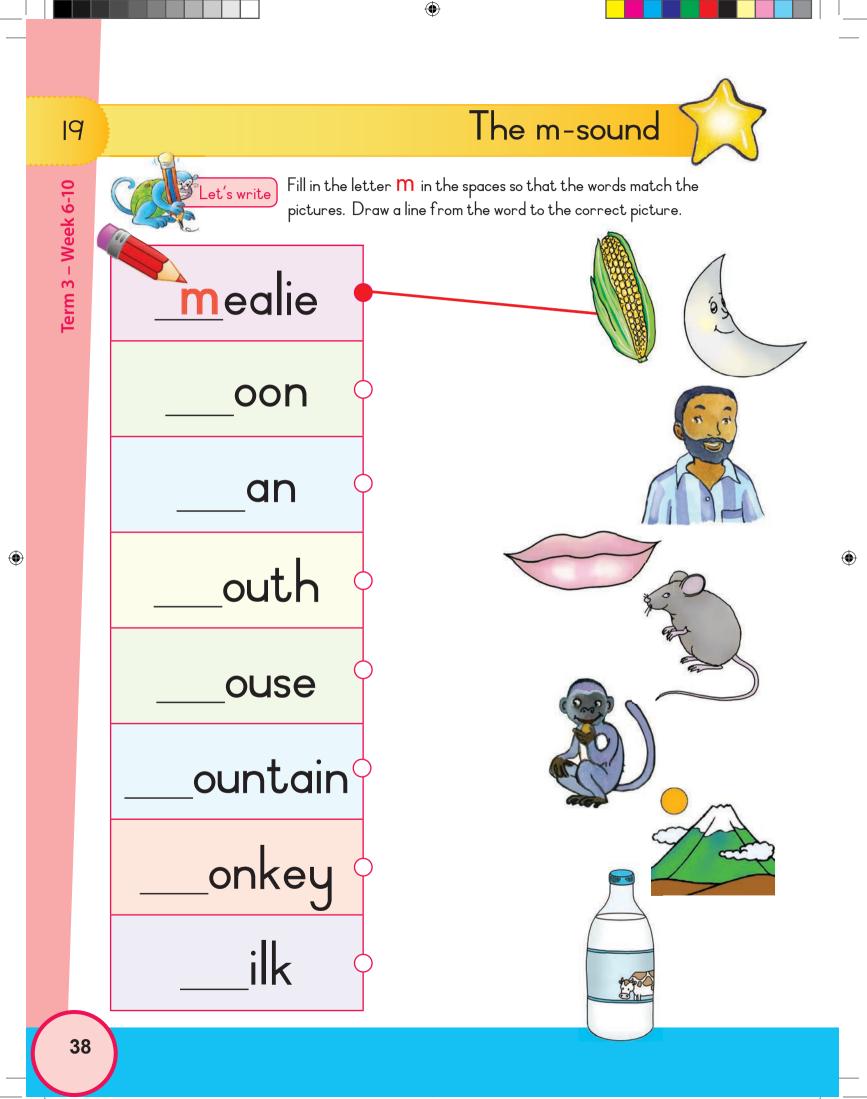















## you remember? Can Weather 20 Term 3 – Week 6-10 cloudy Say the names of the week. What's the weather hot .et's write like this week? Paste a sticker in the correct space windy sunny to show what the weather is like each day this week. Then, in the space below the picture, write a word to rainy cold describe the weather. Use the words on the right. Monday Friday Tuesday Wednesday Thursday Draw a line to match the sentence with the picture. \_et's do Point to the pictures and tell your friend what you do on each day of the week. I wash my clothes on Monday. I iron my clothes on Tuesday. I sweep the floor on Wednesday. I wash the pots on Thursday. I dust the house on Friday. I bake a cake on Saturday. I go to church on Sunday. 40

۲




Look at these pictures. Tell your friend what weather you see. Then say what each weather symbol means. Draw a line to match the picture to the weather symbol.

۲

۲

Paste the stickers in the correct spaces.








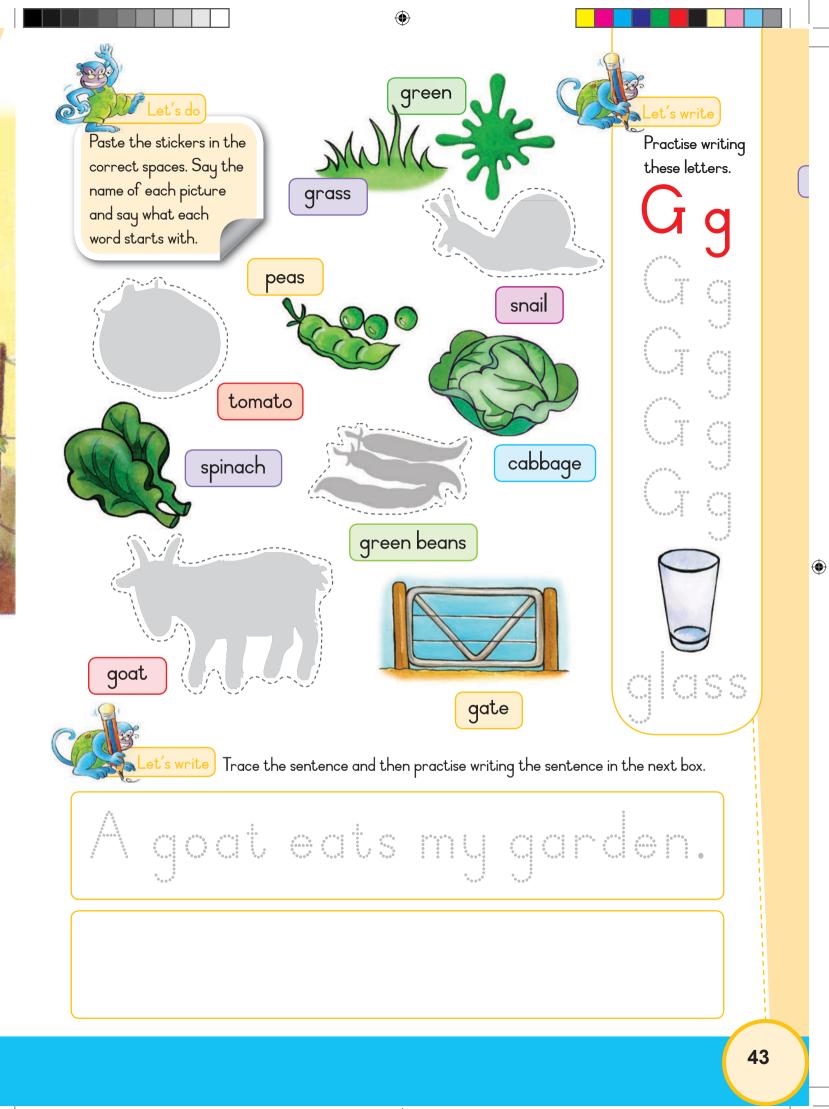
۲

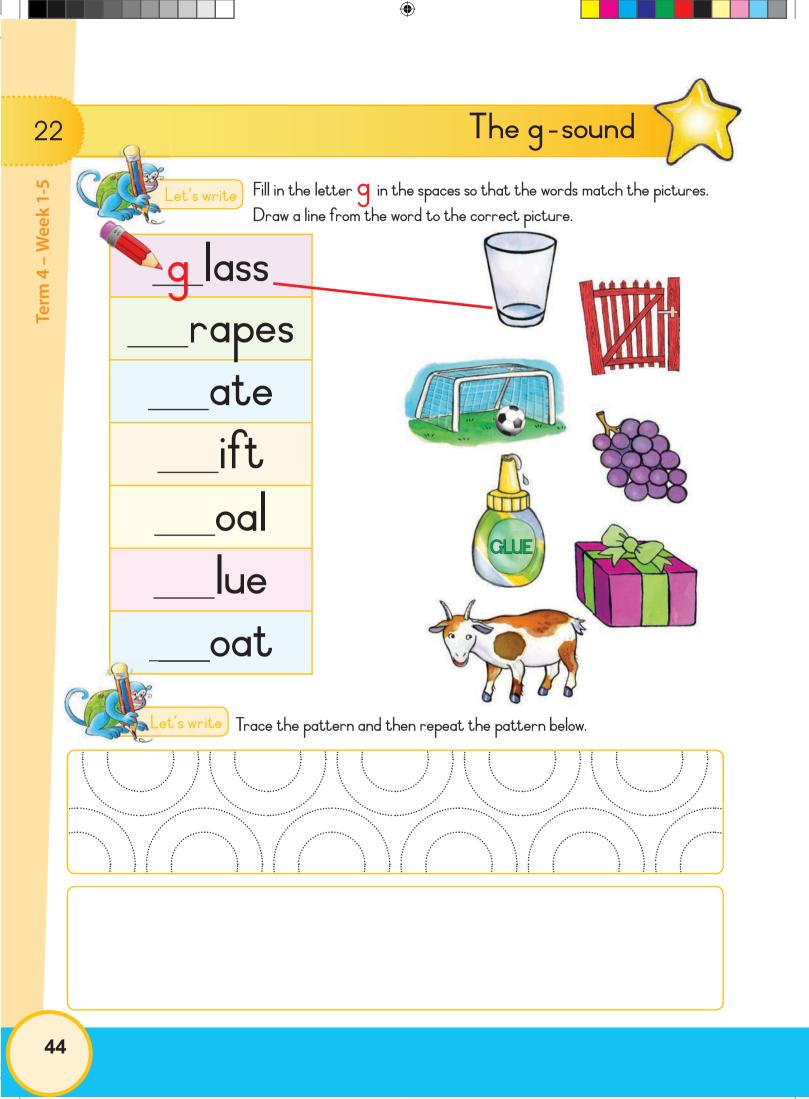











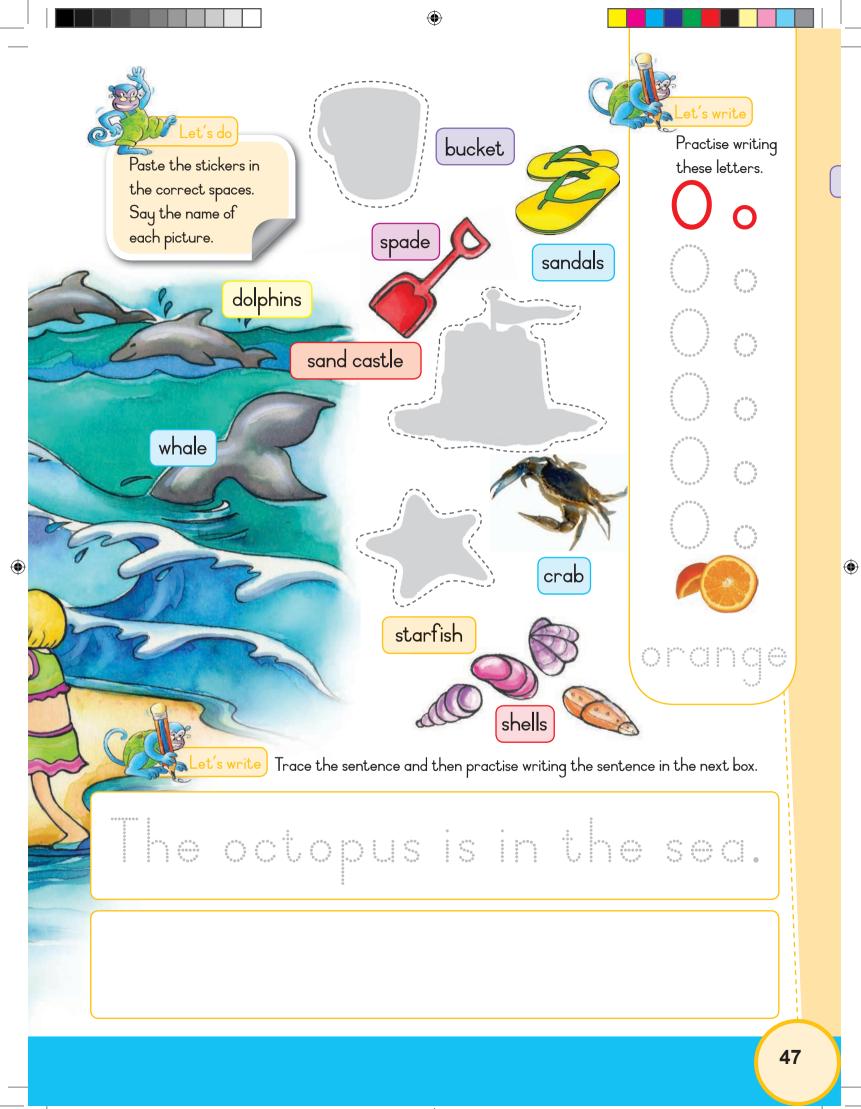


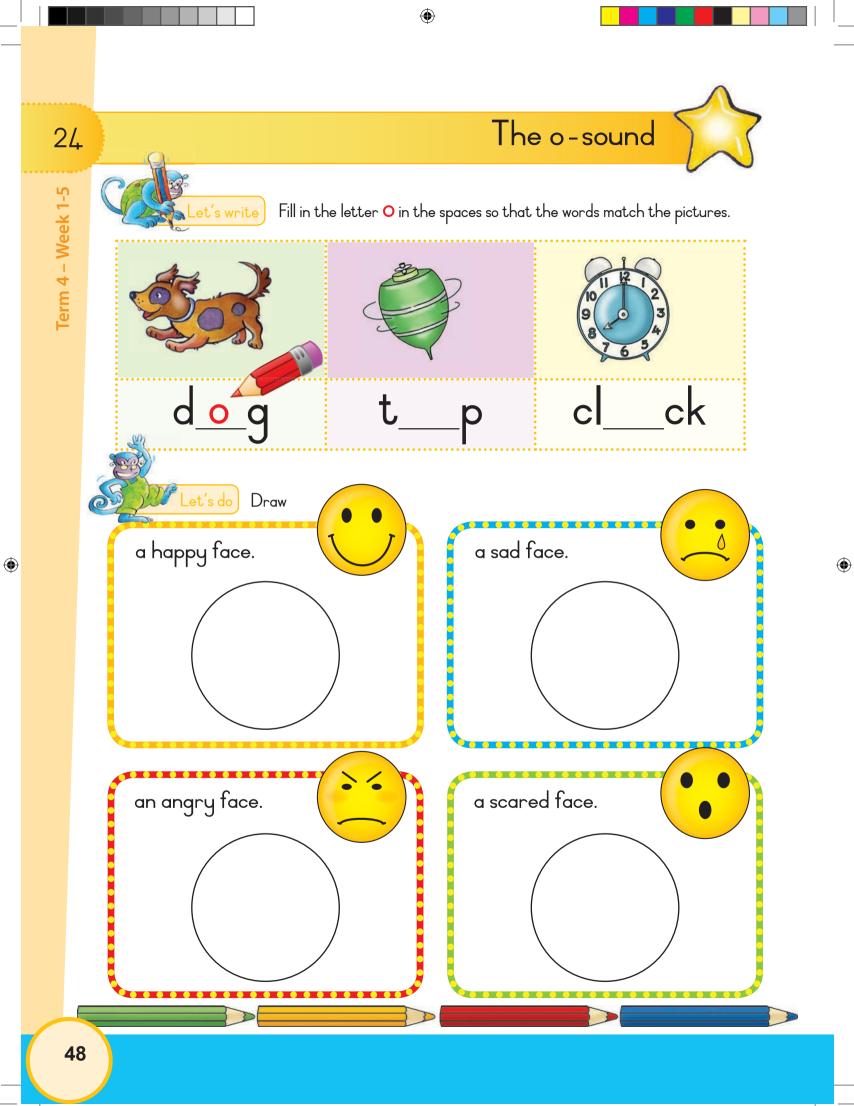
FAL Gr1 Bk2 2015.indb 44

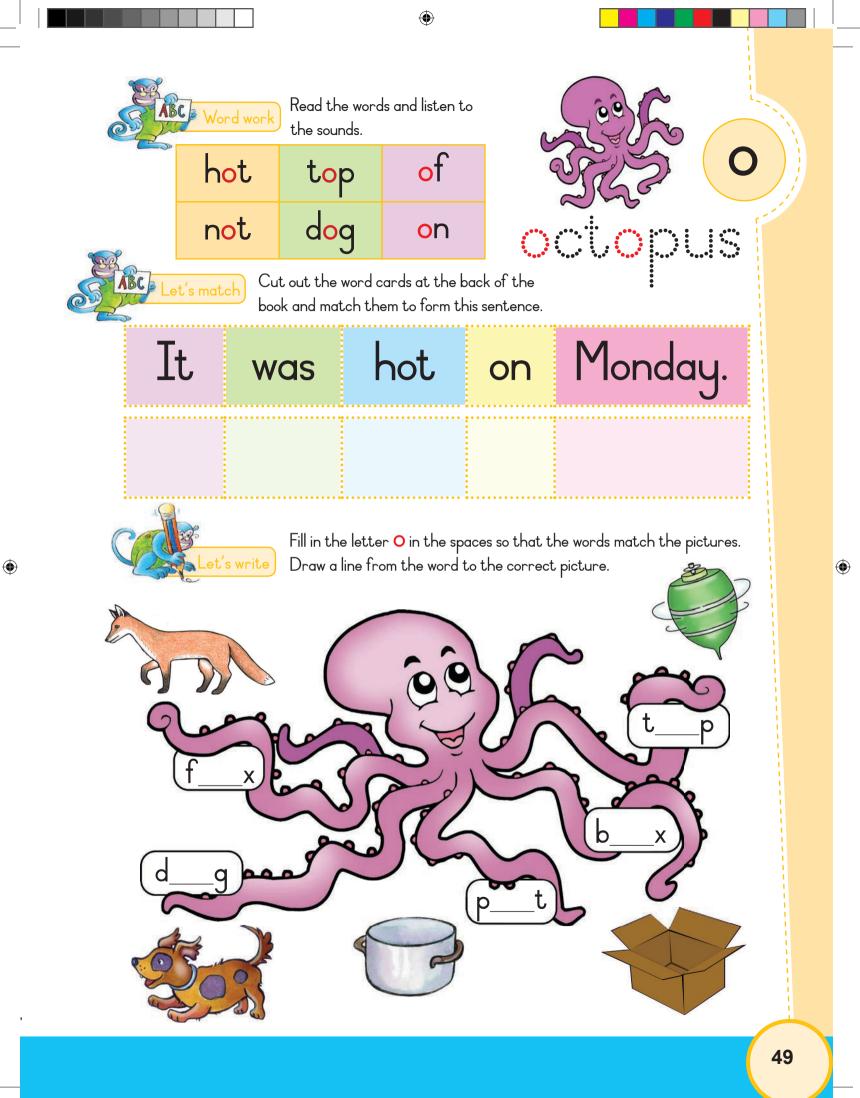
۲

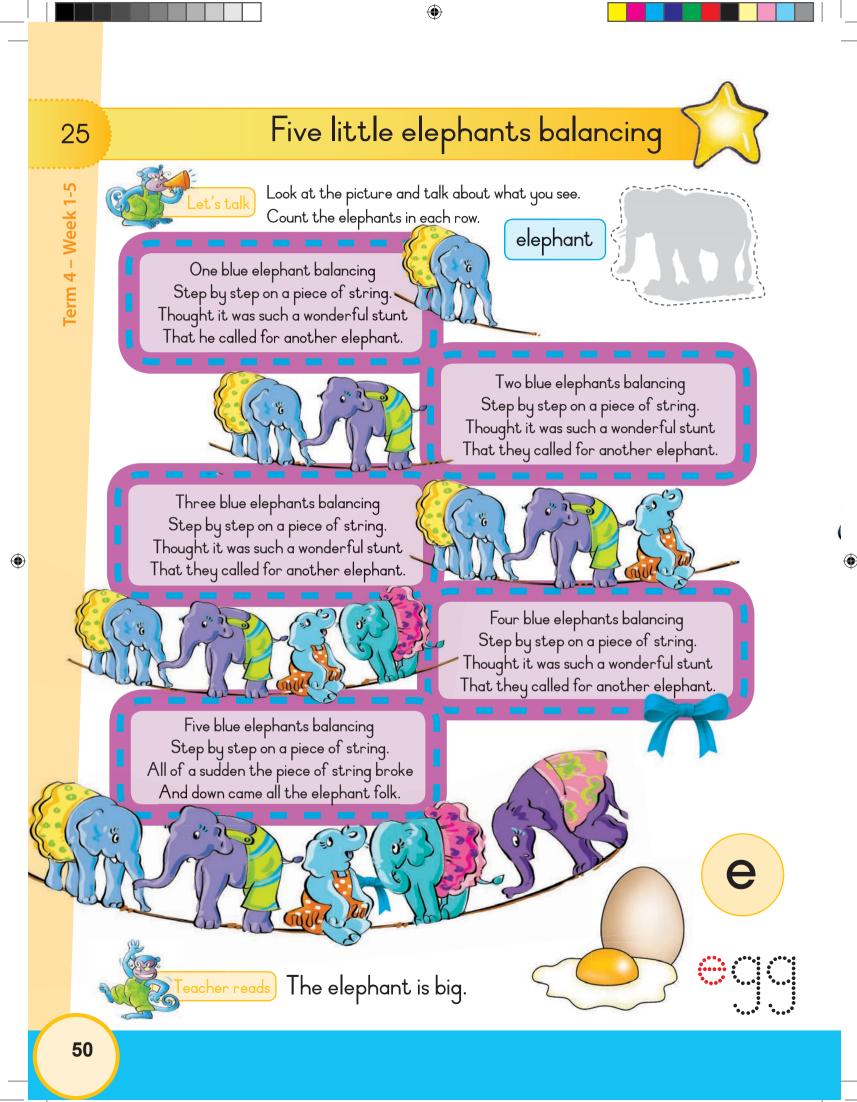


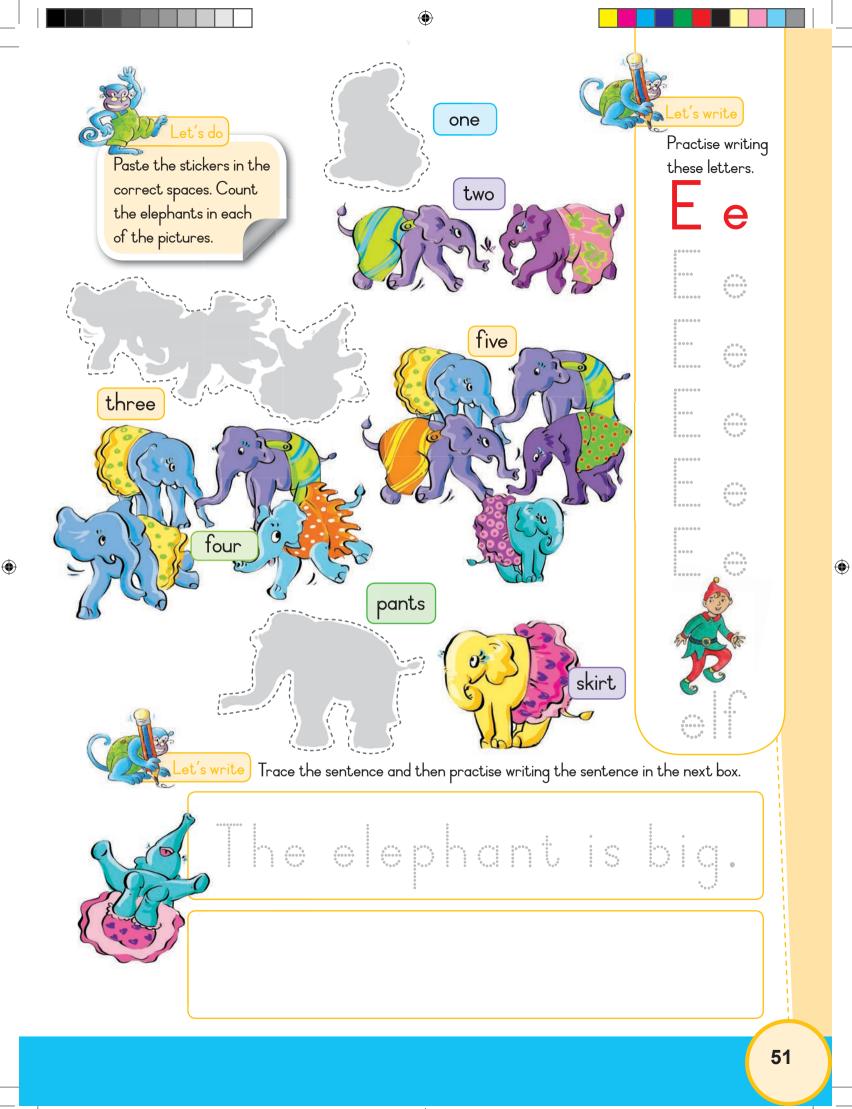





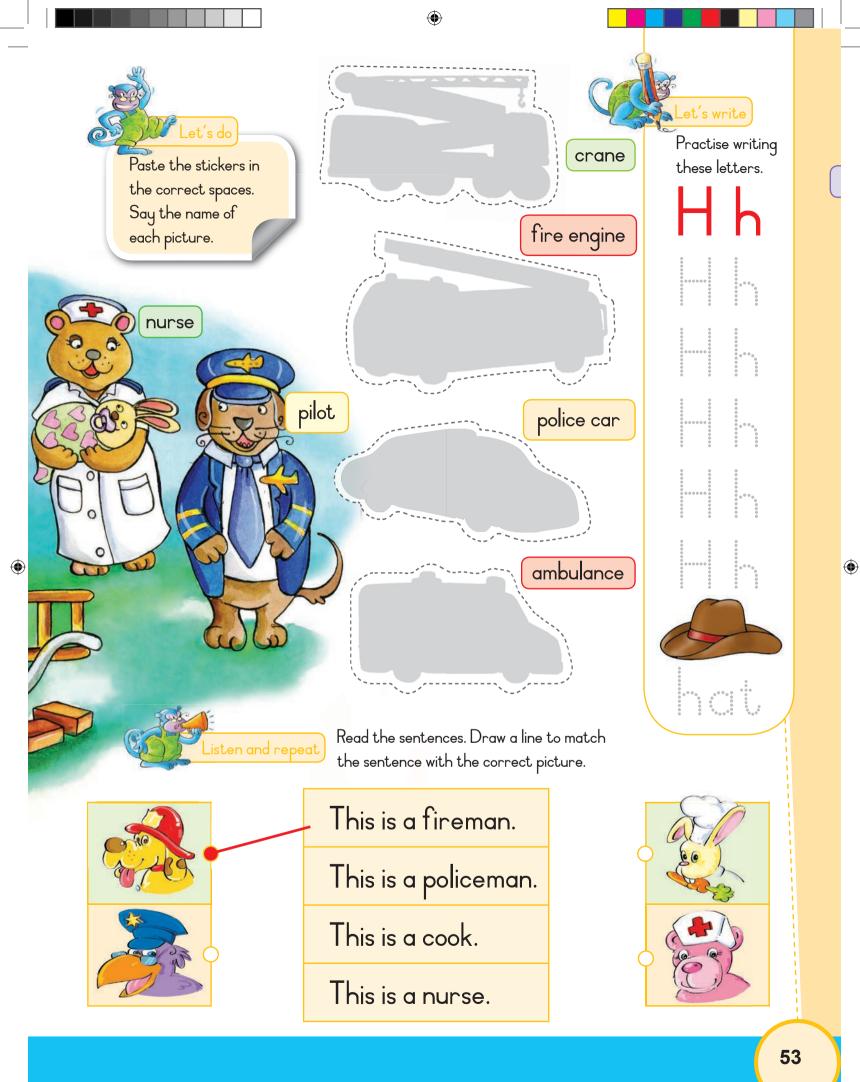




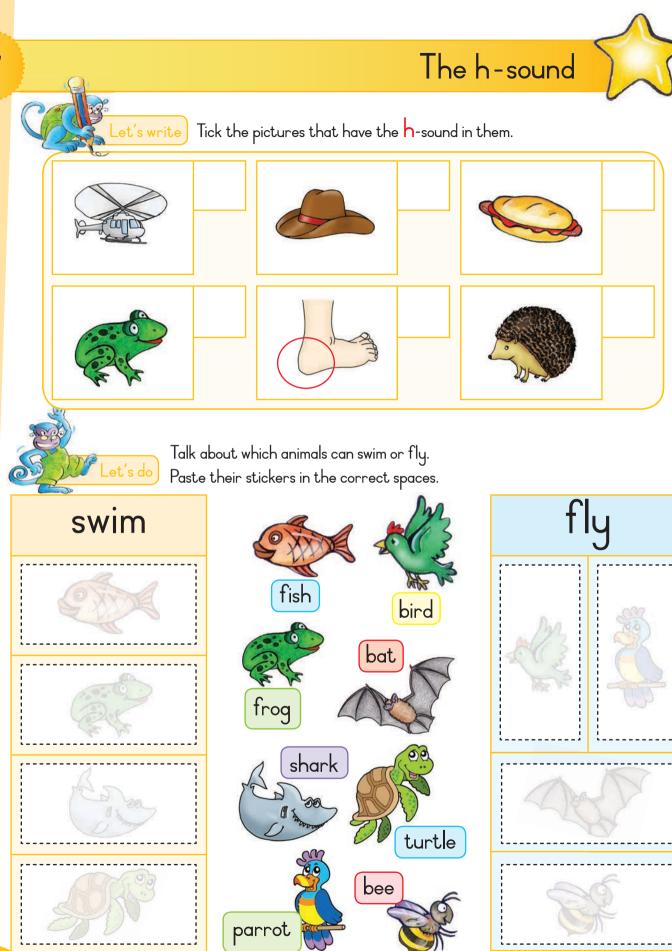






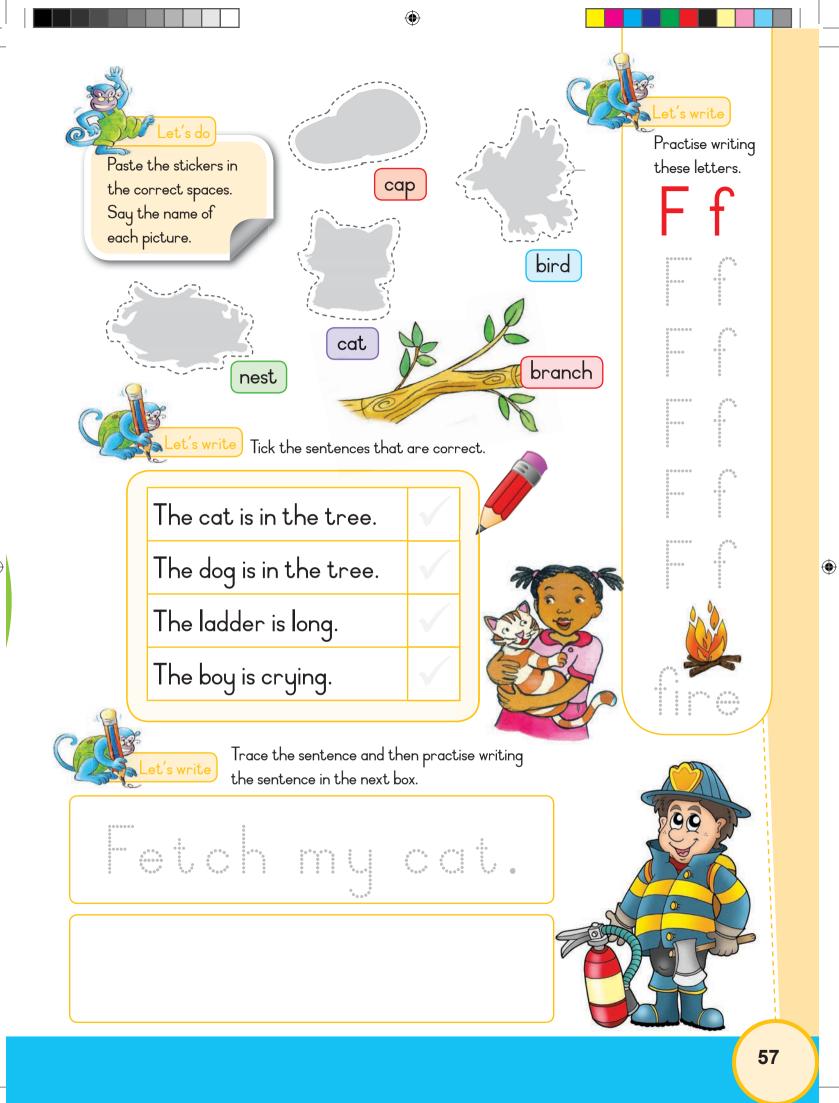


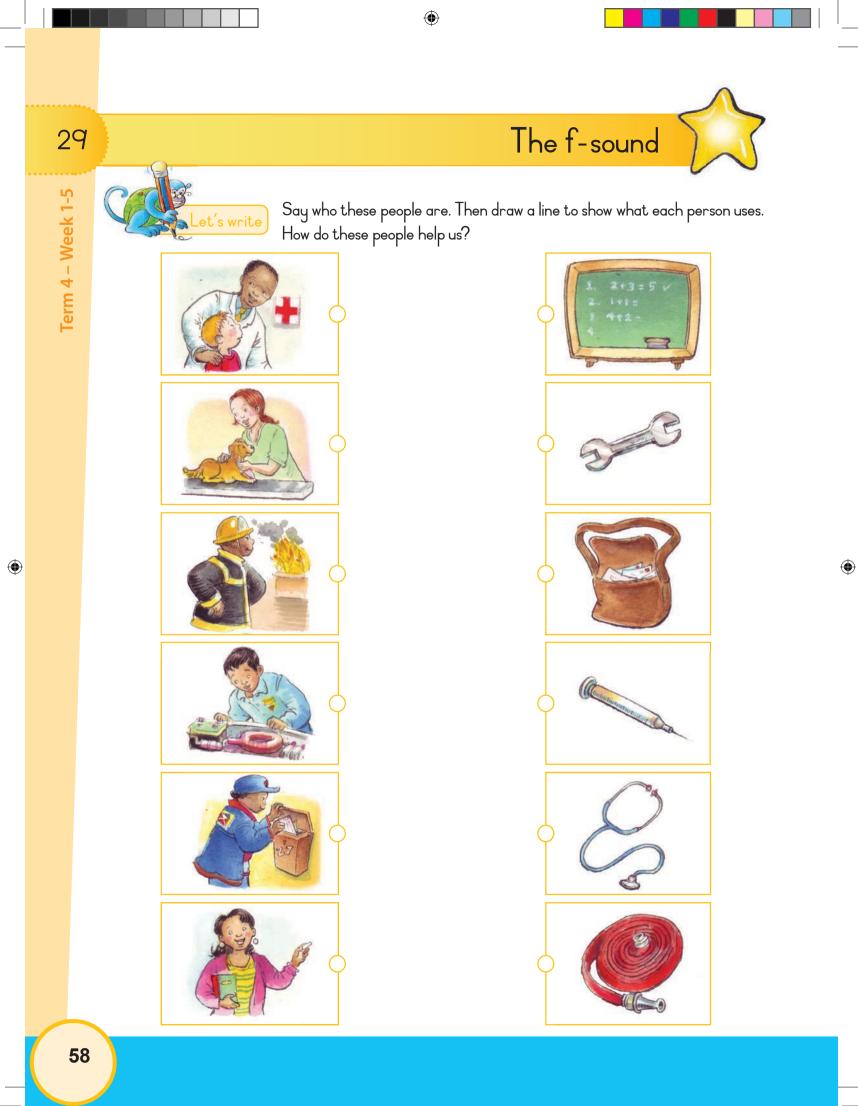














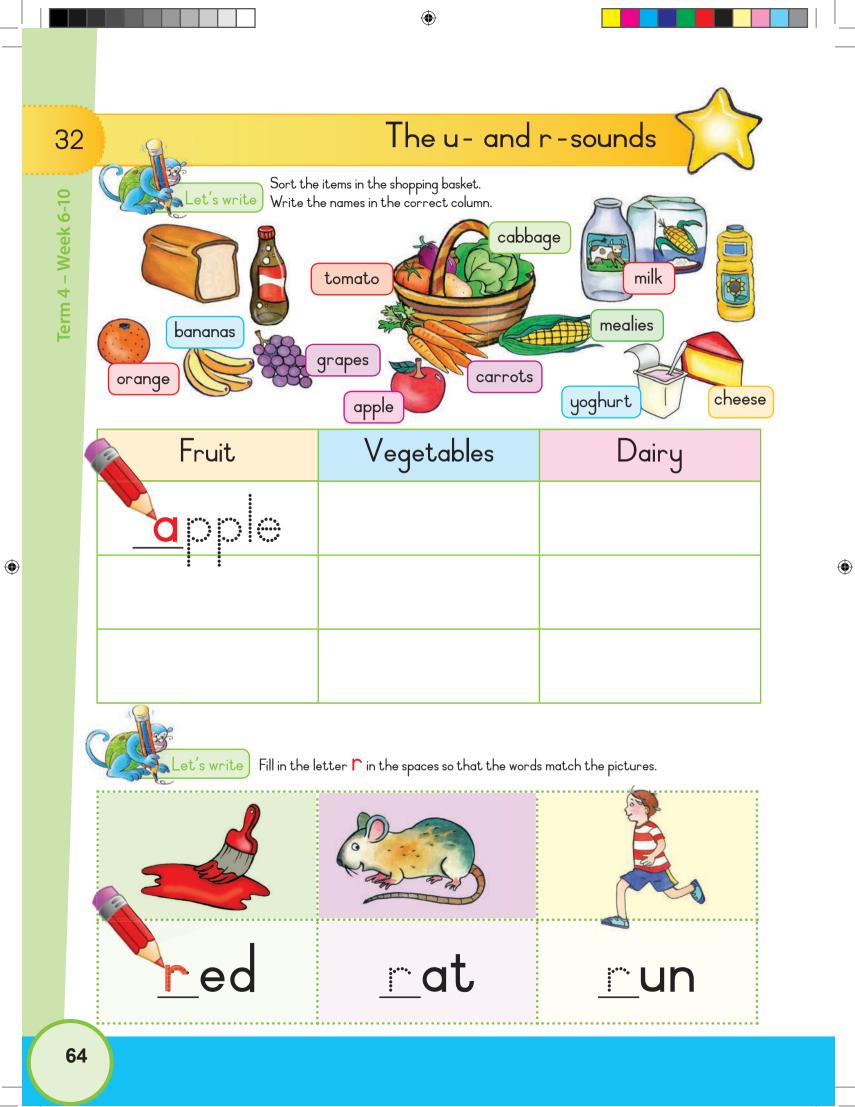


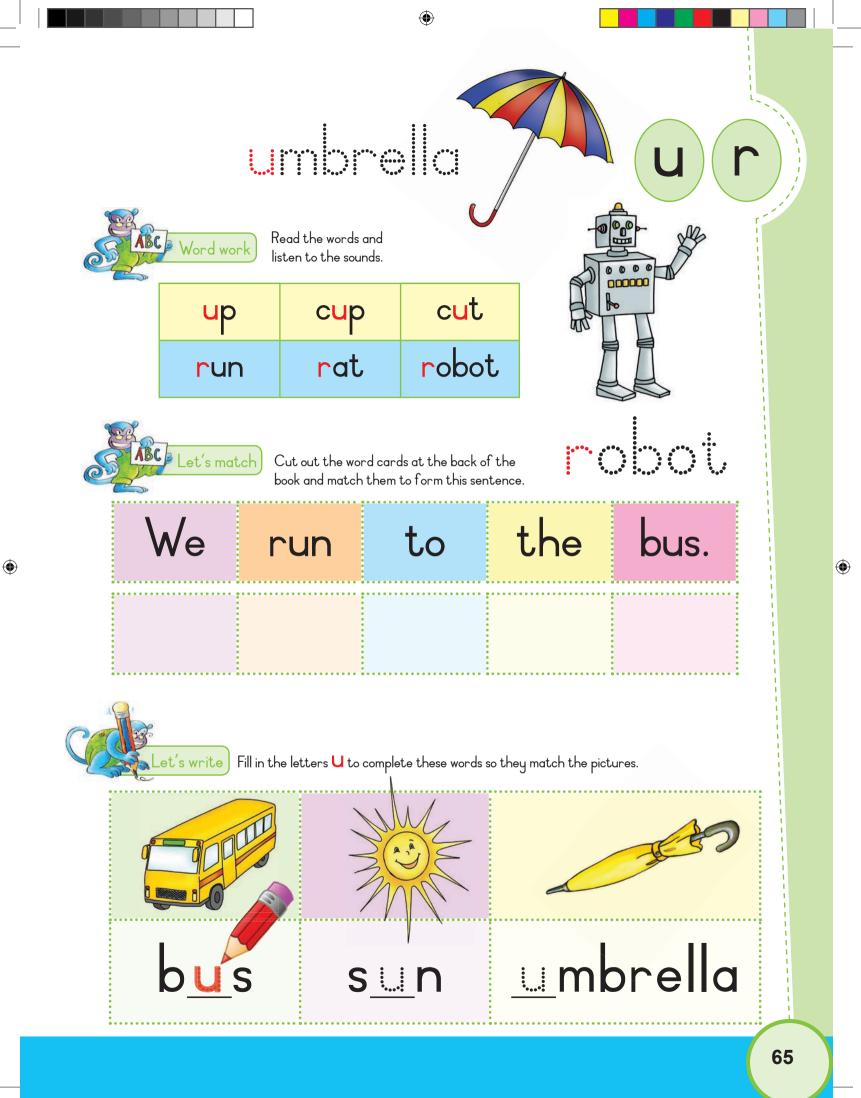


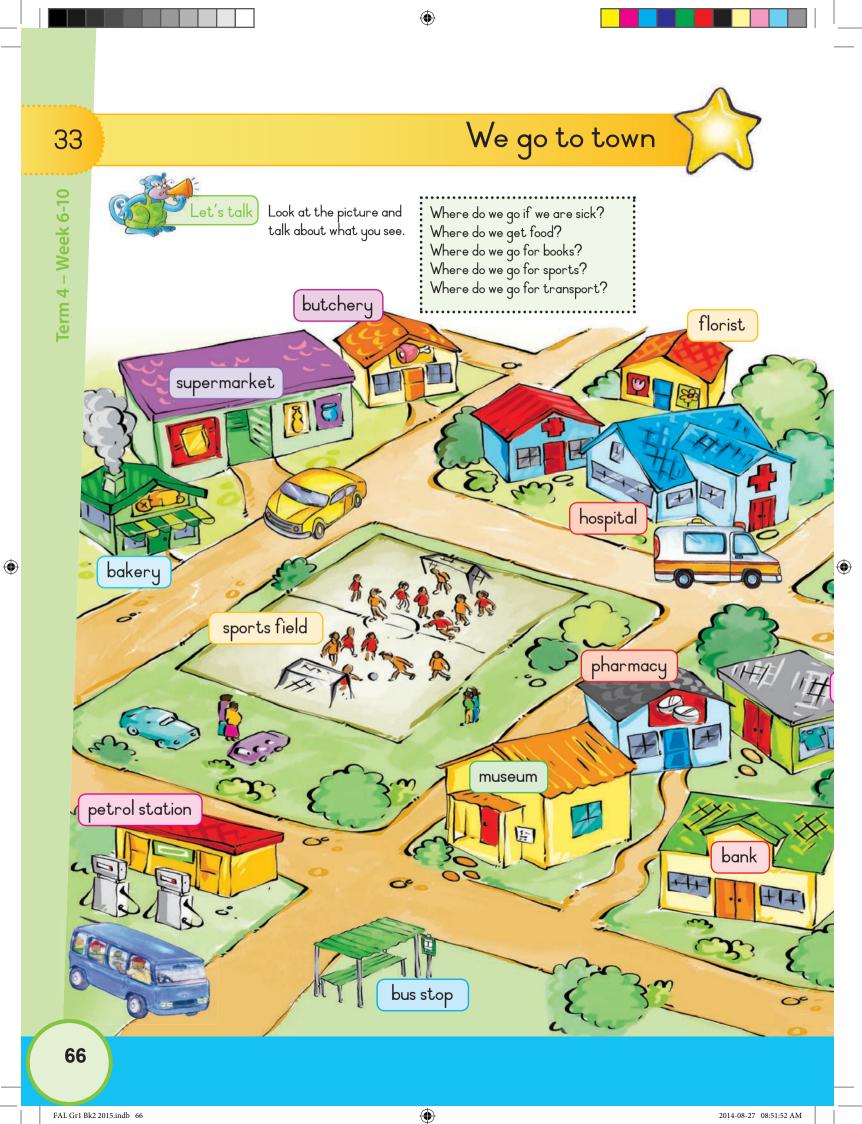


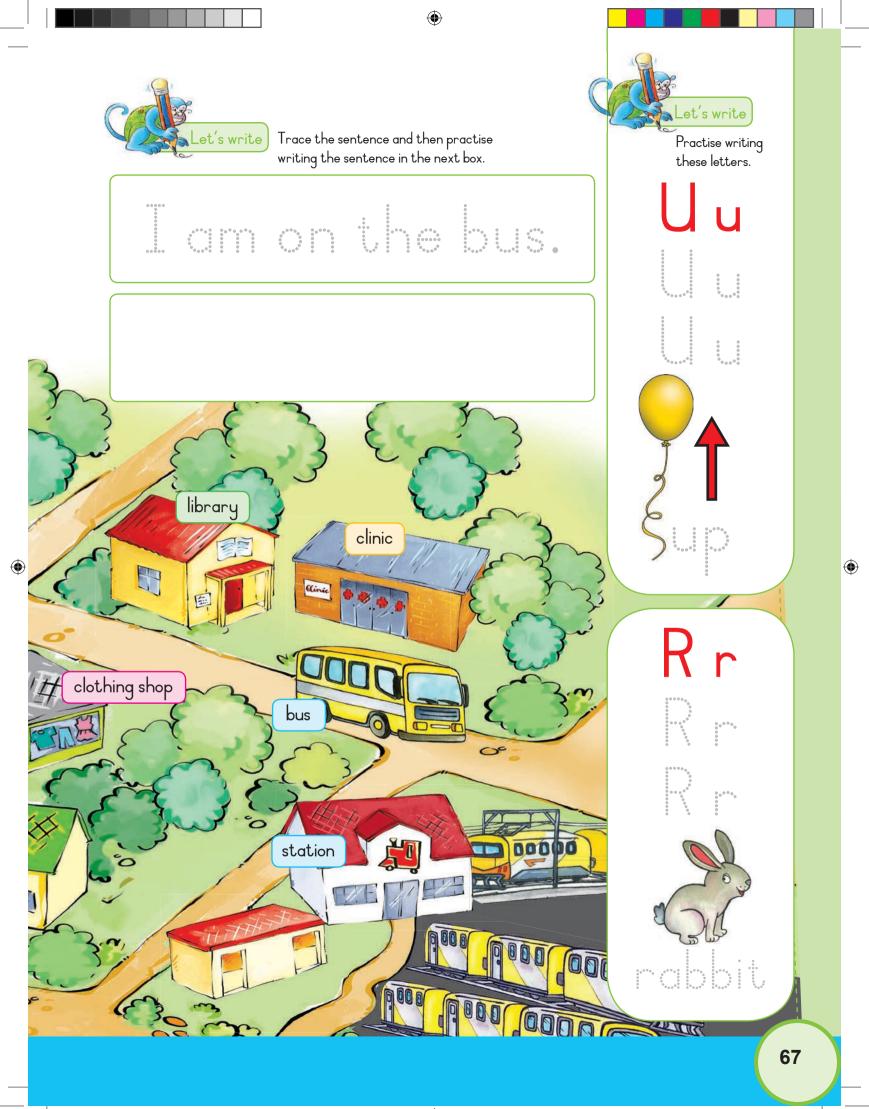
۲




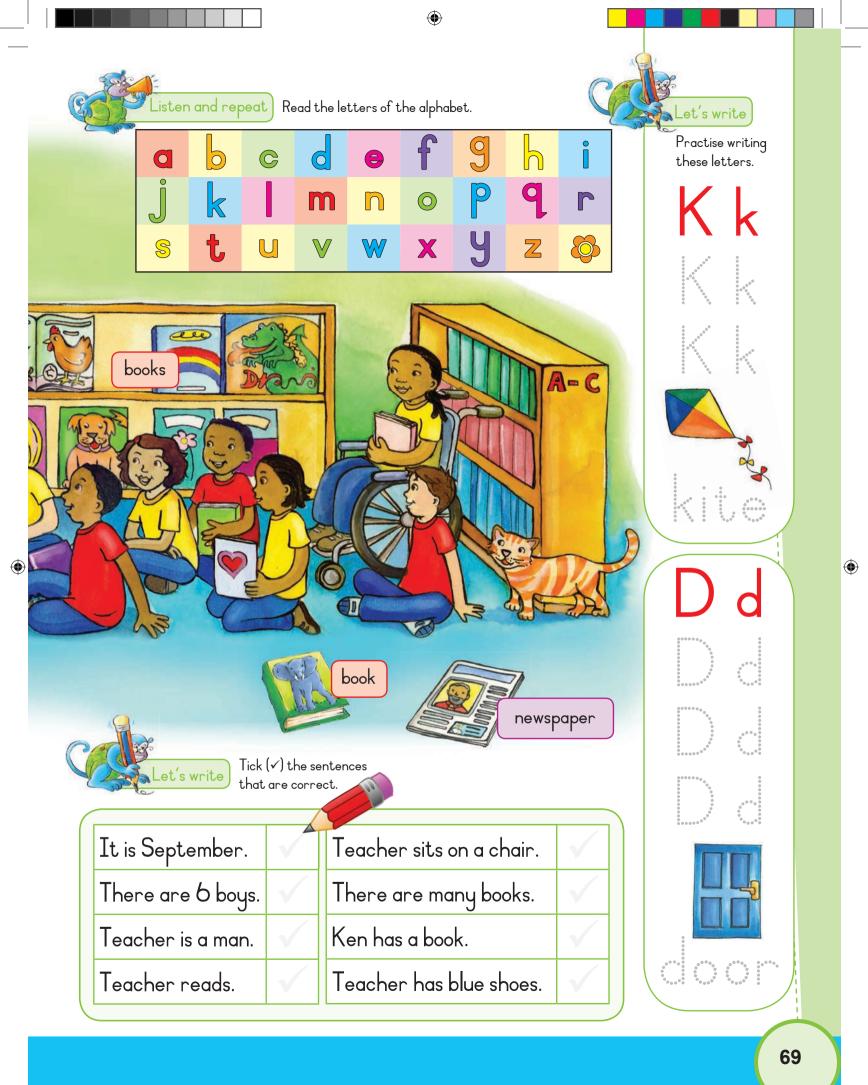


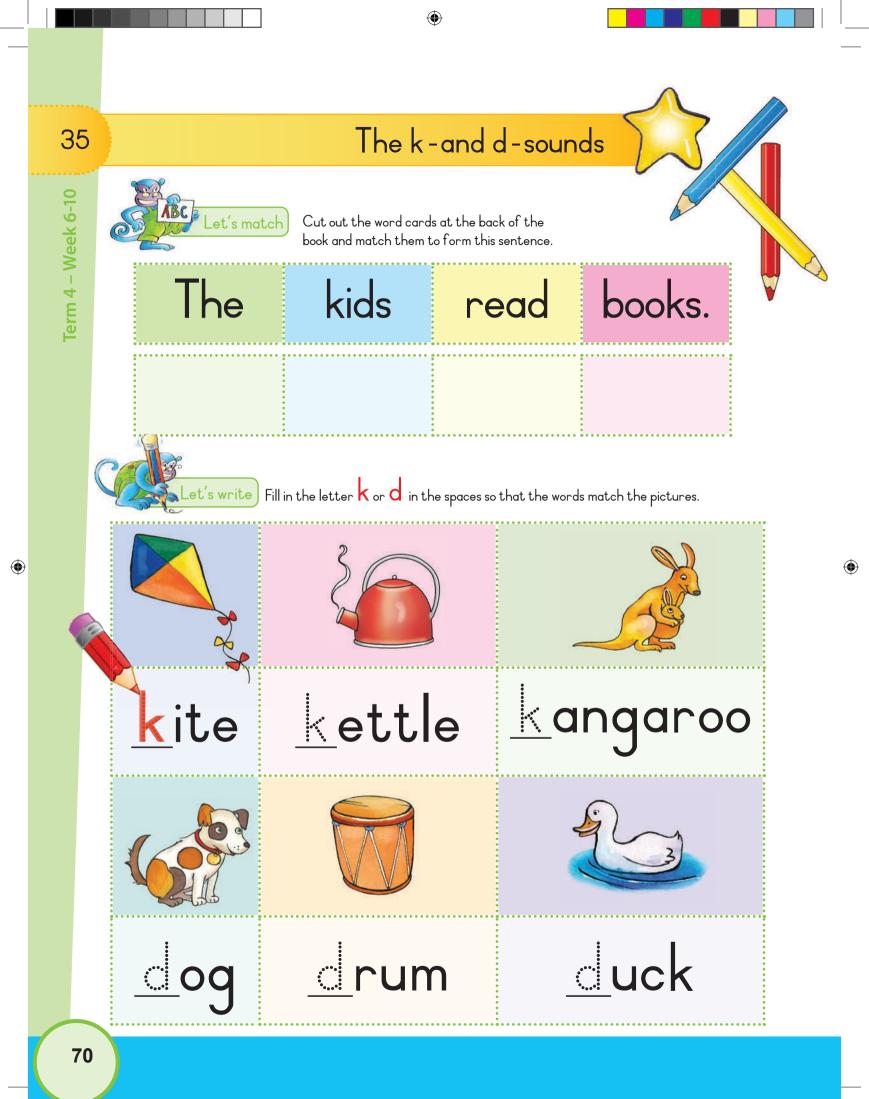




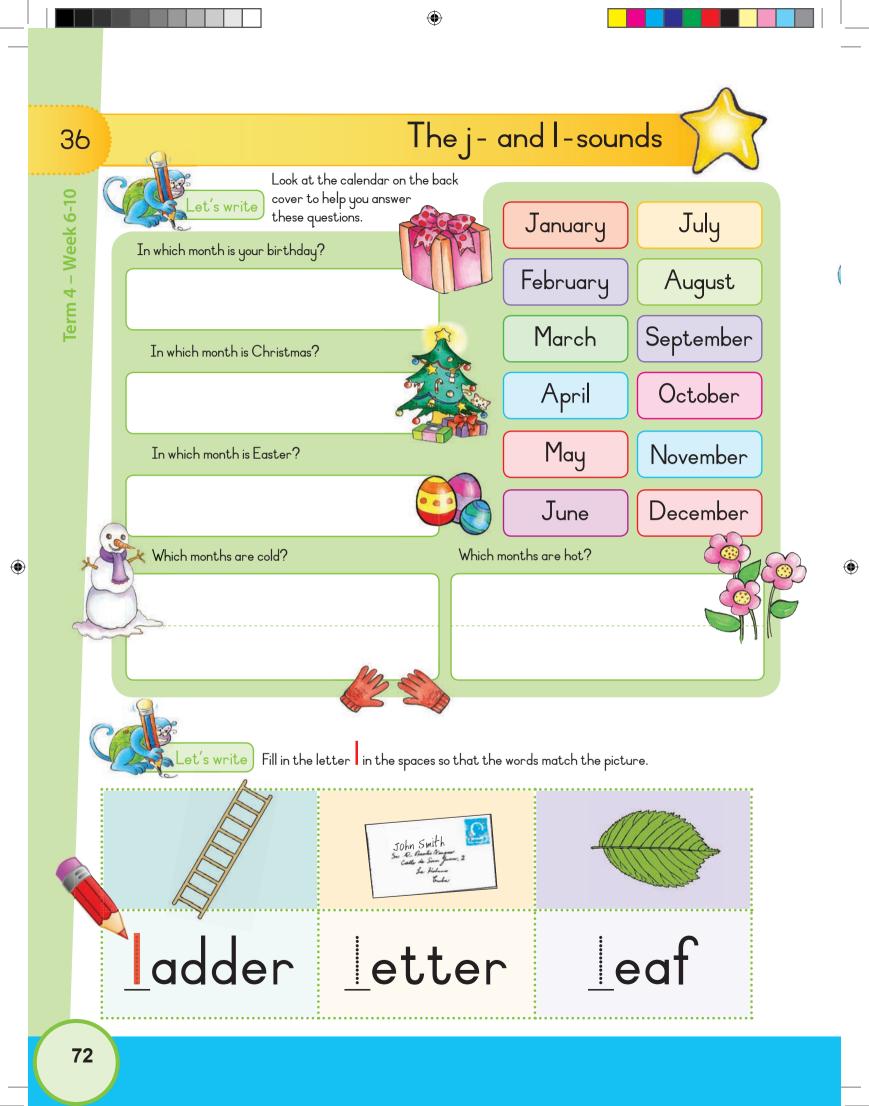






















5 ABC			5	Sisi		i	site		S.	Sa		n	sits.		
Cut out these word cards and paste them into the correct			9	Sam			is			S			sick.		_
spaces to form sentences. Use the numbers to show you which page the			15	This		5	is		t	.00		big.			
sentences should match with.			19	The		Э	pig		ig		is		pink.		
23	Ι	SI	wir	n		in		t	ne	p	pool. 65		5		
29	An	n		is		C	Z		nu	Irse	¢			We	
35	Bok	o		is		at			the			bin.		nun	÷
39	The	Э	m	noon a		a	Ind		the		s	stars.			
45	Α	C	joc	t	eat		S	r	ny	g	garder		n	to	
49	It	,	WC	<mark>as</mark> hot		•	on		Μ	Monday.		y.	the		
55	The	ey		help				us.							
59	Please			fetch				my			cat.			bus.	
70	The			kids		read		b	books.			77			
FAL Gr1 Bk2 2	FAL Gr1 Bk2 2015.indb 77														



FAL Gr1 Bk2 2015.indb 78



<b>paarl</b> labe	Eav ±27 21 877 6220						
Date	e 19/08/2016						
Customer	DBE						
Description	FAL Gr1 Vol2						
Job No.	PL16081805						
Previous Job No.	New						
W/T	2956						
0/No.	JNL32916						
Size	430 x 574.68mm						
Die No.	2729						
Tooth	181(DRLmm)						
Across	1						
Gap Across	mm						
Around	1						
Gap Around	mm						
Corner Radius	Various						
Colours	СМҮК						
Rotocon	JNL32917						
Material	Raflacoat						
Reel Width	430mm						
Plate Thickness	45 Thou - 1/8CP /32DP						
Proof	1						
Operator	Jason						
PLEASE NOTE: COMPUTER SIMULATIONS ON THIS COLOUR PROOF DO NOT MATCH PANTONE SOLID COLOUR STANDARDS. PLEASE USE CURRENT PANTONE REFERENCE MANUALS OR SWATCHES FOR ACCURATE COLOUR GUIDANCE.							

<b>e</b>	
<b>paarl</b> labels	٨
where printing is personal	~
A proof is attached for checking an and does not allow for normal fley approval of the layout, typesetting which will be in terms of your writt with this approval. We will not be r after the approval thereof by yours	cographic c , spelling, en instructio esponsible
Accepted as correct by:	
for:	
This signatory warrants that he/ Artwork not ap	

APPROVAL val. This chemical proof simulates final reproduction, c characteristics and limitations. Kindly signify your g, dimensions and other particulars (save for colour ctions), and thereafter return the proof to us together ble for the correction of errors contained in this proof,

the authority to grant this approval on your behalf. vithin 60 days will be charged for.